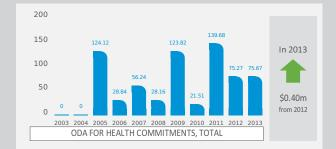
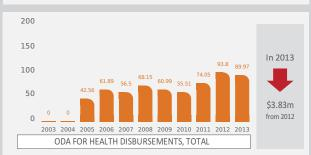
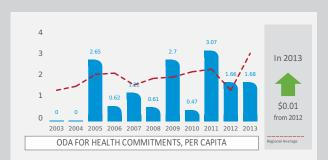
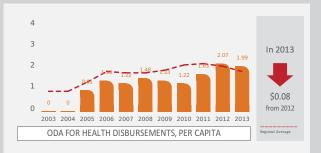
ODA Health Disbursements from 2005 to 2013 increased by 111%. In 2013 MDG6 accounted for 93% of all disbursements. It was 64% in year 2005.

	2003	2004	2005	2006	2007	2008	2009	2010	2011	2012	2013
Population as of 30 June (Millions)	47.49	47.13	46.80	46.50	46.25	46.03	45.83	45.65	45.48	45.32	45.17
Commitments TOTAL ODA (Million constant 2013 US\$)	-	-	774.88	578.34	614.42	545.81	753.64	607.90	815.55	1,107.39	1,179.63
Disbursements TOTAL ODA (Million constant 2013 US\$)	-	-	441.54	518.41	410.76	577.50	637.31	622.23	753.49	755.92	758.54
ODA for Health Commitments (Million constant 2013 US\$)	-	-	124.12	28.84	56.24	28.16	123.82	21.51	139.68	75.27	75.67
ODA for Health Disbursements (Million constant 2013 US\$)	-	-	42.56	61.89	56.50	68.15	60.99	55.51	74.05	93.80	89.97
RATIO Health/Total ODA Commitments	-	-	0.16	0.05	0.09	0.05	0.16	0.04	0.17	0.07	0.06
RATIO Health/Total ODA Disbursements	-	-	0.10	0.12	0.14	0.12	0.10	0.09	0.10	0.12	0.12
Health Commitments per Capita (constant 2013 US\$)	-	-	2.65	0.62	1.22	0.61	2.70	0.47	3.07	1.66	1.68
Health Disbursements per Capita (constant 2013 US\$)	-	-	0.91	1.33	1.22	1.48	1.33	1.22	1.63	2.07	1.99
Regional Avg Health Commitments per Capita (const. 2013 US\$)	1.42	1.58	2.16	2.21	1.64	1.98	2.00	2.29	2.40	1.41	3.17
Regional Avg Health Disbursements per Capita (const. 2013 US\$)	0.89	0.89	1.33	1.85	1.78	1.78	1.93	2.12	2.18	2.11	1.83
Total Expenditure on Health (curr US\$ p.c.)	72.71	90.39	117.45	146.95	194.42	251.26	197.16	231.41	261.81	289.76	312.69
General Government Expenditure on Health (curr US\$ p.c.)	42.39	52.92	69.84	89.30	120.24	144.87	108.50	131.05	145.88	160.64	170.27
Private Expenditure on Health (curr US\$ p.c.)	30.32	37.46	47.61	57.65	74.18	106.40	88.65	100.36	115.93	129.13	142.41









Purpose of Allocation of ODA for Health											
COMMITMENTS	2003	2004	2005	2006	2007	2008	2009	2010	2011	2012	2013
Health Policy & Admin Management	-	-	0.79	0.70	0.25	0.57	0.43	0.37	0.60	0.50	0.64
MDG6 (Control of HIV/AIDs, TB, Malaria and other diseases)	-	-	105.20	13.76	45.03	17.07	118.84	16.67	127.46	67.52	72.60
Other Health Purposes	-	-	15.31	13.90	9.07	5.38	1.79	2.12	8.17	5.11	2.02
Reproductive Health & Family Planning	-	-	2.82	0.48	1.89	5.15	2.76	2.36	3.46	2.14	0.41
Grand Total	-	-	124.12	28.84	56.24	28.16	123.82	21.51	139.68	75.27	75.67
DISBURSEMENTS											
DISDONSEMENTS	2003	2004	2005	2006	2007	2008	2009	2010	2011	2012	2013
Health Policy & Admin Management	-	-	5.98	3.19	2.32	4.41	3.07	0.75	0.60	1.56	1.55
MDG6 (Control of HIV/AIDs, TB, Malaria and other diseases)	-	-	27.10	46.27	43.74	51.24	49.49	48.55	66.19	83.94	83.81
Other Health Purposes	-	-	8.29	10.16	8.96	11.18	5.03	2.54	4.03	6.19	2.47
Reproductive Health & Family Planning	-	-	1.20	2.27	1.49	1.32	3.40	3.66	3.23	2.11	2.14
Grand Total	-	-	42.56	61.89	56.50	68.15	60.99	55.51	74.05	93.80	89.97



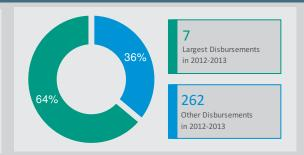
## World Health Organization 2003-2013

In the period 2012-2013 the total amount of US\$ Million 183.77 was disbursed from donors for implementation in 269 different transfers

	HOV	5 LARGEST SOURCES OF DISBURSEMENTS FOR HEALTH IN 2012-2013						
Bilateral	Number of Disbursements	Total	Multilateral/Foundation	Number of Disbursements	Total			
Austria	6	0.23	EU Institutions	7	2.35			
Canada	6	0.21	The Global Fund	11	128.88			
France	3	0.31	UNAIDS	13	2.51			
Germany	35	4.67	UNDP	8	0.38		70.1%	The Global Fund
Greece	1	0.01	UNFPA	15	1.32			
Italy	1	0.07	UNICEF	6	0.12			
Japan	8	0.59	WHO	22	0.19			
Luxembourg	1	0.05						
Norway	1	0.03					19.1%	United States of Americ
Poland	1	0.05					/	
Slovenia	1	0.02						
Spain	4	0.24						
Sweden	2	0.01					3.5%	Switzerland
Switzerland	11	6.38						
United States of America	106	35.15					2 50/	
						•	2.5%	Germany
						•	1.4%	UNAIDS
			TOTAL	82	135.75			
			Region; EURO-WHO European Region; M Asia Region; UN - United Nations; WPRC AfDF-African Development Fund; Arab F AsDB Special Funds-Asian Development Afrique; CEB-Council of Europe Developp Community; GAVI-Global Alliance for Va Association (World Bank); IDB Sp.Fund-II for International Development; The Glob UNAIDS-Joint United Nations Programm UNFA-United Nations Programm	AMRO-WHO Region of the Americas; EMRO – WI DG-Millennium Development Goals; SEARO-W )-WHO Western Pacific Region; AftBa-African D und (AFESD)-Arab Fund for Economic and So t Bank; BADEA-Banque Arabe de Déveloper ment Bank; El Institutions-European Commis ccines and Immunization; IDA-International D nter-American Development Bank, Special Fu al Fund-The Global Fund to Fight AIDS, Tubert e on HIV/AIDS; UNDP – United Nations Devel UNICEF-United Nations Children's Fund; UNP	HO South-East evelopment Bank; ial Development; ient Economique en sion, European evelopment nd; OFID-OPEC Fund ulosis and Malaria; ipment Programme; BF-United Nations	•	3.4%	Other Sources
TOTAL	187	48.01	Peacebuilding Fund; UNRWA-United Nat WHO-World Health Organization; BMGF-	ion Food and Relief Agency; WFP-World Food F	rogramme;			

7 largest SINGLE disbursements ir	2012 2012
7 largest SINGLE dispursements in	12012-2013

\$23.44m	2012	THE GLOBAL FUND	Std control including hiv/aids
\$22.68m	2013	THE GLOBAL FUND	Std control including hiv/aids
\$21.59m	2012	THE GLOBAL FUND	Std control including hiv/aids
\$20.30m	2013	THE GLOBAL FUND	Std control including hiv/aids
\$11.45m	2012	THE GLOBAL FUND	Tuberculosis control
\$11.38m	2013	THE GLOBAL FUND	Tuberculosis control
\$6.06m	2013	THE GLOBAL FUND	Tuberculosis control



SOURCE: This information was extracted on 23/09/2015 from the Creditor Reporting System (CRS) database maintained by the Organization for Economic Co-operation and Development (OECD), Statistics Department (https://stats.oecd.org/index.aspx?DataSetCode=CRS1).

DEFINITIONS: CRS financial data presented here are commitments and disbursements. A commitment is a firm written obligation by a government or official agency, backed by the appropriation or availability of the necessary funds, to provide resources of a specified amount under specified financial terms and conditions and for specified development purposes. A disbursement is the release of funds to, or the purchase of goods or services for, a recipient; by extension, the amount thus spent. Disbursements record the actual international transfer of financial resources, or of goods or services valued at the cost to the donor. It can take several years to disburse a commitment. Yearly commitments and disbursements are presented in constant 2013 US\$ to ensure comparability over years. ODA for health Wolumes are also presented in US\$ per capita per year and according to allocation (i.e. policy purpose). Policy purposes used here are based on the original CRS statistical purpose codes, but have been aggregated to reflect, as far as possible, global health development benchmarks (i.e. MDG6; Reproductive Health & Family Planning).

rica