


No permission to view the draft profile


(Rate per 100 000 population per year)

 Mortality (excludes HIV+TB)

(Rate per 100 000 population per year)

 Incidence

 Notified (new and relapse)


 Incidence (HIV+TB only)

Notified cases by age group and sex, 2016

 Females  Males

Treatment success rate (%)

 New cases

 Previously treated cases

 HIV-positive  MDR/RR-TB  XDR-TB

* Ranges represent uncertainty intervals

** MDR is TB resistant to rifampicin and isoniazid; RR is TB resistant to rifampicin

*** Includes cases with unknown previous TB treatment history

**** Includes patients diagnosed before 2016 and patients who were not laboratory-confirmed