

EXERCISE REPORT FOR CROSS BORDER TABLE TOP EXERCISE



A FICTITIOUS OUTBREAK OF RIFT VALLEY FEVER IN KENYA **AND TANZANIA**

ARUSHA, TANZANIA 4-5 SEPTEMBER 2018

























EXERCISE REPORT FOR CROSS BORDER TABLE TOP EXERCISE

ARUSHA, TANZANIA 4-5 SEPTEMBER 2018

A FICTITIOUS OUTBREAK OF RIFT VALLEY FEVER IN KENYA AND TANZANIA

Introduction

The East African Community (EAC) Secretariat convened a cross-border Table Top Exercise (TTX) on 4-5 September 2018 at Mt. Meru Hotel, Arusha, Tanzania. The TTX is part of an ongoing programme of exercises implemented as part of the work plan decided by the Sectoral Council of Ministers of Health in March 2015. It directed the EAC Secretariat to conduct a cross-border simulation exercise at the Namanga border between the Republic of Kenya and the United Republic of Tanzania. In the same report, the Sectoral Council urged Partner States to establish and/or strengthen Port Health Services on the "One Health" approach at the Points of Entry (PoE). While the exercise focusses on Kenya and Tanzania, representatives from Burundi, Rwanda, South Sudan and Uganda were invited to participate actively in the simulation as observers.

The simulation offered a unique opportunity to assess the capacity of EAC Partner States to prepare and respond to public health events within the principle of One Health at all levels of health care. The simulation exercise was supported by the Support to Pandemic Preparedness in the EAC Region project that Deutsche Gesellschaft für Internationale Zusammenarbeit (GIZ) implements on behalf of the German Government. The World Health Organization's (WHO) Country Preparedness and International Health Regulations (IHR) Department lead and coordinated the planning, design, organisation, implementation and post-processing of the exercise.

As part of scoping the exercise, relevant EAC simulations exercise reports, after action reports from previous outbreaks were reviewed and a stakeholders meeting was conducted to better understand the context and needs of the exercise. The simulation Steering Group (SG) and Exercise Management Group (EMG) (Annex I) were also established including their Terms of Reference. The main role of the SG and EMG groups was to support the design and implementation of the TTX. The EMG developed a TTX Concept note (Annex II), including purpose, scope and objectives, scenario outline and storyline, agenda (Annex III), and identified the One Health participants. The cross border TTX was conducted on 4 September, with an exercise debrief on 5 September, followed byan evaluation on 6 and 7 September 2018. This exercise report is drafted by the WHO with input from the EAC TTX report, SG, EMG, GIZ and partners.

























Table of Contents

EXERCISE REPORT FOR CROSS BORDER TABLE TOP EXERCISE	1
ARUSHA, TANZANIA 4-5 SEPTEMBER 2018	1
A FICTITIOUS OUTBREAK OF RIFT VALLEY FEVER IN KENYA AND TANZANIA	1
Introduction	1
Table of Contents	2
Abbreviations and Acronyms	4
Background	5
Purpose	5
Scope	5
Objectives	5
Scenario	6
Participants	6
Methodology	7
Preparation and implementation	7
Debrief	7
Evaluation	8
Findings	8
Preparedness and Early Warning for Rift Valley Fever	8
Response to Animal cases	8
Response to Human cases	9
EAC coordination role	10
Recommendations	11
Planning	11
Implementing	11
Testing	11
Conclusion and Next Steps	12
Annex A SUMMARY OF GROUP PRESENTATIONS AND OUTCOMES	13
Annex B: Composition of Steering Group and Exercise Management Group	33
Annex C: TTX Concept Note	36
1. Introduction	36



























2. Background	37
3. Partnership and commitments	38
4. Purpose, Scope, Objectives and Expected Results	38
5. Scenario	39
6. Key reference documents	39
7. Methodology	40
8. Exercise Support Team	41
9. Operational issues	41
Finances and project costs	41
Project monitoring, evaluation and reporting	41
Annex D: Composition of Steering Group and Exercise Management Group	43
Annex E: TTX Agenda	45
Annex F: LIST OF PARTICIPANTS	49
EAC CROSS BORDER TABLE TOP EXERCISE, 4/5 SEPTEMBER 2018, Mt. MERU HOTEL ARUSHA, TANZANIA	49
Annex G: TTX parts; Early Warning, Response; Animal Cases and Human Cases and Drill, Group	
work report guide	56
Annex H: TTX pictures, video snippets link	
Annex I: Participant certificate template	61
Annex J: Participant feedback form and evaluation	62
Participant feedback report	64
Annex K – Simulation material	67
Annex L: DRILL MATERIAL	115
Press Release Drill	115
Annex M – Related Resources	116



























Abbreviations and Acronyms

BNITM Bernhard-Nocht-Institute for Tropical Medicine CDC US Centres for Disease Control and Prevention

CHVs **Community Health Volunteers** CVL **Central Veterinary Laboratories**

DSRU Disease Surveillance and Response Unit **DTRA US Defense Threat Reduction Agency** DVS **Directorate of Veterinary Services**

EAC **East African Community**

ECSA-HC East, Central and Southern Africa Health Community

EMG Exercise Management Group FOC **Emergency Operations Centre**

FAO/ECTAD United Nations Food and Agriculture Organization Emergency Centre for

TransboundaryAnimal Disease

Deutsche Gesellschaft für Internationale Zusammenarbeit GIZ

GIZ/EPOS EPOS Health Management

IHR International Health Regulations

German Federal Friedrich Loeffler Institute for Research on Animal Health KfW MOHCDGEC Ministry of Health, Community Development, Gender, Elderly and Children

MoLF Ministry of Livestock and Fisheries **NPHLS** National Public Health Laboratories **OHCEA** One Health Central and Southern Africa OIE World Organisation for Animal Health

POE Points of Entry

PMO Prime Minister Office PHE Public Health England

RCC Risk and crisis communication

RRT Rapid Response Team **RVF** Rift Valley Fever SG **Steering Group**

SOPs Standard Operating Procedures

Regional Strategy on Prevention and Control of Transboundary Animal and Zoonotic TAD

Diseases

Table Top Exercise TTX

WHO World Health Organization



























Background

Purpose

The purpose of the cross border TTX was to assess and further enhance the level of outbreak preparedness in the East African region in particular focusing on the one health approach. National emergency preparedness and response plans, the regional contingency plan, the regional risk and crisis communication strategy (draft) were validated. Standard Operating Procedures were also examined. The TTX familiarized participants on their roles and responsibilities including risk and crisis communication, multiple stakeholder coordination, logistics, administrative processes, management and leadership as well as financing a response.

Scope

The discussion basedtable top exercisesimulatedafictitious cross border Rift Valley Fever (RVF) outbreak, aggravated by environmental factors with an impact on humans and animals, lives and livelihoods, agriculture, trade and tourism and the economy as a whole. The simulated incidenttriggeredthe activation of national and regional preparedness and response mechanisms emphasising the importance of the One Health approach and of appropriate risk and crisis communication.

The TTX was designed to validate policies, plans and procedures for event detection, alert and response capacities and the roles of One Health stakeholders to address the outbreak, including the elements of cross border security and threats to travel and trade (air links and road borders).

The TTX triggered discussion on coordination mechanisms at the national level and sub-national levels, with participation from the district/sub-county and regional/county levels including the EAC Secretariat. As part of capacity building, the exercise played a key role in familiarising exercise participants with existing policies, plans and procedures for preparedness and response. The key documents that guidedthe exercise development were the Rift Valley Fever contingency plans as well as overallnational and regional contingency plans.

Objectives

The exercise objectives were:

- a) To identify strengths and weaknesses in regional and national emergency preparedness and response plans and build capacity;
- b) To validate the regional SOPs for pandemic preparedness and risk &crisis communication;
- c) To assess One Health capacities at Points of Entry, particularly land borders but with some elements focusing on airports;



























d) To capture best practises and ensure transfer of lessons learned to the EAC community and other regional economic communities and African regions

Scenario

The scenario of a fictitious cross-border RVFoutbreak covered a simulated period of 6 months. The scenario was chosen, because the pathogen poses a significant risk to the region with current outbreaks in at least Kenya, Rwanda, South Sudan and Uganda. Infections and deaths among animals and humans were reported in different parts of Kenya and Tanzania. The scenario included elements of public anxiety, spread of rumours, intense media interest with press releases, press conference and the need for inter-sectoral coordination.

The scenario was built and implemented around three phasesnamely:(1) Preparedness and Early Warning, (2) outbreak in animals (domesticated ruminants) and (3) response to animal and human cases.

The scenario depicted the normal chain of events of a typical RVF outbreak with surveillance and metrological reports, dry season, heavy rainfall/floods, animal abortions and deaths, restricted animal movement and bans on trade of animal and animal products followed by first human infections and fatalities. To build capacity and orient TTX participants on available risk and crisis communication (RCC) instruments, a 'drill'or practical experience around RCC was incorporated in the TTX.

Participants

The TTX was attended by approximately100 representatives from the Partner States representing the One Health Approach, including; Ministries of East African Affairs, Health, Agriculture, Tourism, and Environment, representatives from tourism and trade, business, human and animal health, public laboratories and hospitals, Ports of Entry, communities, religious leaders, media, military, and East African experts who fought the Ebola epidemic in West Africa. In addition, representatives of regional and international organisations, members of SG and EMG, GIZ support staff and video and photographer crew supported the TTX. With the exception of Burundi, all EAC Partner States were represented at the exercise. The actual exercise participants included 64 participants from Kenya (29), Tanzania (30) and EAC Secretariat (5) relevant departments (health, animal health, agriculture, trade, customs and tourism).

The participantsfrom regional and international organisations acted as observers and assessors of the exercise namely; African Union, the US Centres for Disease Control and Prevention (CDC), the US Defense Threat Reduction Agency (DTRA), the United Nations Food and Agriculture Organization Emergency Centre for Transboundary Animal Disease (FAO/ECTAD), East, Central and Southern Africa Health Community (ECSA-HC), the German Federal Friedrich Loeffler Institute for Research on Animal Health, KfW/Bernhard-Nocht-Institute for Tropical Medicine (BNITM), the World



























Organisation for Animal Health (OIE), One Health Central and Southern Africa (OHCEA), Public Health England (PHE), and GIZ/EPOS Health Management.

A detailed list of participants is attached as (Annex IV).

Methodology

Preparation and implementation

Prior to the TTX day, the EMGheld a one-day meeting on 3September 2018 to brief all members of the EMG on the final agenda, any relevant logistics arrangements, their roles and responsibilities during the implementation of the exercise.

The exercise and debriefing was conducted over two days from the 4th to the 5th of September 2018. The exercise was divided into three parts namely; Preparedness, Early Warning and Response, outbreak in Animals, followed bycases in Humans. A follow-up communication 'drill' was held on the second day(Annex V). The primary exercise was led by 2 WHO facilitators supported by co-facilitators from the EMG. The drill was developed and implemented by the GIZ team. The exercise participants were grouped as follows: EAC regional level, Tanzania; National, Subnational and Namanga levels and Kenya; National, Subnational, Namanga levels. Observers and assessors were assigned to all the groups.

The table top exercise was implemented as a standard participatory based Table Top Exercise consisting of a series of Injects/problem statements based around an evolving scenario. Each inject was designed around a 30-minute discussion including a series of questions/problem statements to trigger discussion. Facilitator probes were also provided to assist in guiding the discussion. The probes developed for this TTX were largely based on the Rift Valley Fever contingency plans as well as overall national and regional contingency plans and the International Health Regulation (2005). The exercise was completed in 6 hours including the drill on the second day. TTX video and pictures are presentedin Annex VI.

Debrief

Following the exercise there was a half day debriefing session to enable participants to discuss issues arising from the simulation and identify key follow up actions by relevant stakeholders. The debrief process enabled the groupsto identify strengths, weaknesses, opportunities, threats and lessons learned reflecting their country preparedness and response systems. The exercise findings and recommendation are largely the outcome of the debrief process.



























Evaluation

A participant feedback form was issued to all participants to complete. The participant feedback form and summary of the participant's feedback are provided in Annex VIII. Exercise evaluation was conducted from 6 - 7 September 2018 by the SG and EMG using the feedback received from the facilitators, participants, observers and assessors, attached TTX Evaluation report (Annex IX).

Findings

The exercise findings present the exercise outcome along with the input from observers and participating organizations, as well asthe debriefing process. They refer to the purpose and objectives of the exercise, describing key outcomes, and recommendations and highlight significant strengths and weaknesses.

Preparedness and Early Warning for Rift Valley Fever

Both Kenya and Tanzania have developed early warning systems as well as a limited sentinel system for early detection and early warning. There is a good understanding of Rift Valley fever and most of the participants were aware of the disease, how it spreads and the impact of the disease in livestock and humans (particularly livestock). However, there is a lack of information flow from national to local levels and it appears that methods for disseminating early warning to local levels need strengthening.

Planning structures are in place but there is a lack of consistency in implementation meaning that old versions remain in circulation and other plans do not provide adequate guidance on key elements, such as response activation. During response to a large-scale outbreak, it was not clear in the existing plans and SOPs who would be the lead agency and how would lead agency change if the emergency scale changed or affected other sectors thus necessitating review of the current plans and SOPs to include such dynamics.

Material that is developed by third parties such as the National Oceanic and Atmospheric Administration, WHO and FAO are often complicated and poorly understood. Mapping data is similarly complex and many of the participants did not understand the implications of the material that was presented meaning that detailed scientific material is often overlooked or ignored. Simpler presentation of material would be of greater utility.

Response to Animal cases

When the participants were faced with a Rift Valley Fever Outbreak, they utilized standard mechanisms for response such as case management, adherence to Infection Prevention and Control



























measures, Risk Communication, Laboratory diagnosis and confirmation, contact tracing and community engagement. Reference was made that OIE and WHO would be notified about the outbreak, but there was no reference of notification to EAC.

Upon detection of a major outbreak, mechanisms exist to support cross border coordination although the activation criteria is unclear. Middle management staff (district rather than national or local) lack resources meaning that there are frequent communication delays and bottlenecks. This can delay timely response.

Support to the overall livestock control and handling system is highly variable. Staffs on both sides have adequate expertise, but training is variable and staffing levels insufficient. demonstrate this most clearly where there are poor staffing levels and inadequate customs/quarantine facilities available to deal with a large outbreak. compounded by porous borders and insufficient enforcement and monitoring ofstaff. borders will need an innovative solution as the border area is an artificial construct from the colonial period and communities traditionally move livestock across unhindered. Changing or restricting movement would have cultural, social and security impacts that are not well understood, and more research is needed.

Veterinary response is inconsistent, largely due to lack of staff and resources to enable timely response. This has the knock-on effect into early warning as cases are often not investigated early and by the time an investigation is complete, the infection has spread. Once an investigation is being conducted, laboratory capacity is limited, and confirmation is often delayed due to a lack of resources. The Rapid Response Team (RRT) which nominally should include veterinary staff as well as health responders were unclearabout activation proceduresas these were inconsistent between countries and even regions. In practice this could lead to delays in deployment and encourages a single sector response – for example sending only a health team as coordination with other groups is less than ideal.

Finding solutions is challenging as there is little investment available or technical solutions such as tracking applications or online coordinated data analysis. Outreach and surveillance officers are often working with pen and paper in remote areas with little to no cell phone coverage. Systems are not well linked internationally, and it takes time for one side of the border to notify the other of a suspected outbreak, a system that carries over to other health situations.

Response to Human cases

At country level, there were some level of consultation between the different levels, National, Sub national and Namanga levels although not very prominent. It was proposed in future exercise; there was need for establishing a liaison role that would facilitate more interactions between the groups.

Response to human cases was limited. Reasons for this proposed are;

























- 1. Animal cases had a higher visibility. RVF spreads rapidly through the animal population and participants focused on limiting spread (positive outcome) however, human cases Much of the focus was on prevention rather than patient were given less priority. management.
- 2. There was participation from the ministry of health. This group focused on messaging and As there are few treatment options for RVF human cases and it is not transmissible between humans (dead end host), human health interventions are limited to preventing initial infection through safe handling of animal products, vector control and bite prevention,
- 3. Control and safe handling of potentially infected animal products. The responsibility for these falls to the Ministry of Agriculture and food safety agencies, rather than the ministry of health.
- 4. Exercise timing was tight, meaning that there was more focus on animal health issues, thus fewer discussions on human cases.

Overall, areas highlighted included resourcing of facilities, pre-planned communications strategies and coordination with One Health partners utilising Emergency Operations Centres and cross border coordination mechanisms.

EAC coordination role

The EAC Secretariat has a mandated coordination role however, there is lack of information on procedures used to communicate, report or activate the EAC Secretariat. Countries require clarity on reporting and sharing information with EAC for notification purposes or to request assistance. It is also unclear what resources are available at EAC that can be utilized to support Partner States. There continues to be a high reliance on international organizations and external donors.

The EAC, as a Regional Economic Community, has a clear coordination mandate and regional and international relations and presence of technical staff covering several key sectors. However activation procedures and assistance request need to be clarified to member states.

Participants indicated that the EAC needs to take a more proactive role in transparent reporting, in order to enhance mutual accountability and information sharing between partner states.

























4 Recommendations

The participants of the EAC cross-border table top exercise recommended to the EAC Secretariat the following:

Planning

- a) The EAC Secretariat and Partner States to review and update existing emergency plans and SOPs;
- b) Simplify the existing contingency plans and SOPs and develop pictorial representation of the contingency plans to be used for public education and awareness creation up to the border points;
- c) Finalise and approve the draft 'EAC Protocol on Cooperation in Health' to improve control of communicable animal and human diseases in the EAC Region;
- d) Enhance communication between the EAC Partner States and the Secretariat on diseases, conditions and public health events with the potential for cross border spread;

Implementing

- a) Strengthen capacities of human and animal health workers to prepare and respond to disease outbreaks in the region through training;
- b) Standardize coordination mechanisms of the relevant sectors to embrace the One Health approach;
- c) Strengthen risk and crisis communication units of the EAC Secretariat and Partner State's ministries;
- d) Strengthen early warning and detection capacity at the Points of Entry to prepare and response to outbreaks or events.
- e) Roll out EAC and RVF contingency plans and SOPs at the regional, national, sub national, community levels covering also points of entry, including Namanga. This should include dissemination and sensitisation of key stakeholders and in particular policy makers. Sensitization and dissemination to occur before the Field Exercise in June 2018;
- f) Establish clearmechanisms of sharing surveillance data and information between the Partner States and the EAC Secretariat;
- g) Establish an emergency fund to respond to disease outbreaks.

Testing

a) Regularly undertake simulation exercises to test and assess emergency plans and respective SOPs and thorough preparations to be conducted for the Field Exercise in June 2019. Take stock of TTX's performed in the Partner States (Country, Topic, no. of people involved), conduct survey of the capacities of the target participants, with this, gaps can be identified on where to focus future TTX activities.

























b) The cross-border scenario of RVF would also have high impact to humans, animals, trade, tourism, environment and internal security. As a result, the exercise established several gaps at the border posts such as lack of adequate holding facilities/isolation for suspected animals and human beings. Health facilities and animal health departments that act as referral points for any cases identified at the border posts regularly experience stock piles of necessary materials and equipment. Capacity building of all staff working at the border post is paramount to prepare to respond to large scale emergencies. Exchange visits can be organized to border points that have an existing animal holding facilities like the Moyale Border post in Kenya to learn good lessons on facility development.

Conclusion and Next Steps

This table-top exercise provided stakeholders from Kenya and Tanzania the opportunity to identify strengths, gaps and areas for improvement in preparedness and response to Rift Valley Fever. AnOne Health Approach was adopted during the exercise; where all participants hadtheir role in the exercise. The EAC Secretariat roles were also reviewed and key recommendations outlined for follow up by EAC.

The exercise demonstrated that there are plans in place, including the presence of structures and systems for preparedness and response in the region. However, these are mainly focussed on a response at the national level and lack understanding and functioning between one or multiple PartnerStates. Therefore, further familiarisation and clarification is required to ensure operationalisation of existing plans and SOP's to prevent and control any disease outbreak or events across countries. One Health approach needs to be promoted and more trainings and exercises should be developed to enhance readiness of Partner States to respond to emergencies that have cross border impact.

All the exercise objectives were met including the exercise expected results. The exercise was interactive with the One Health participants exercising their roles and responsibilities during an outbreak of RVF. The strength and weaknesses in regional and national emergency preparedness and response plans were identified and recommendations suggested for follow up. It is highly recommended that the recommendations presented, need to be implemented through an EAC led action plan that includes actionable activities, timeline and responsibility.

The exercise report will be circulated widely to all Partner States targeting decision and policy makers and exercise participants. It is envisioned that the recommendations outlined will be implemented to strengthen the level of preparedness and response in the East African Region.



























Annex A SUMMARY OF GROUP PRESENTATIONS AND OUTCOMES

KENYA: NATIONAL LEVEL

STRENGTHS	WEAKNESSES	OPPORTUNITIES	THREATS
Coordination			
Good coordination and working	Weak coordination through	Good will from partners to support	Competing emerging diseases.
relationship between Health and	Emergency Operations Centre	RVF preparedness.	
Animal sectors.	(EOC); there are no SOPs for		Political instability.
	engaging several sectors.	Presence of an intergovernmental	
Presence of One Health Plat Form		forum.	
where the Zoonotic Disease Unit	There are no clear guidelines on		
(ZDU) coordinates One Health	agency to take lead or change of	There are plans to establish mobile	
disease activities including response;	roles depending on phases of	laboratories.	
the unit is present in some counties.	preparedness and response.		
There is the Zoonotic disease			
technical working group that is multi	Lack of guidelines on coordination		
sectoral which conducts regular	between National and County		
meetings.	governments.		
Joint press releases are conducted			
during outbreaks.			
Presence of a Public Health EOC at			
MOH that acts as a coordinating hub			
for disease outbreaks.			



























Presence of National Disaster	
Operation Centre.	
Surveillance and response	
Good surveillance system from	Weak passive surveillance.
national to community level:	Inadequate resources to maintain
presence of enhanced syndromic	and follow up sentinel herds.
surveillance platform and sentinel	
herds.	
Country has past experience with	
RVF.	
Regular information sharing through	
weekly bulletins and situation	
reports.	
Surveillance personnel exist at all	
levels including Field Epidemiology	
Training Program teams who	
support field investigation.	
Presence of skilled rapid response	
teams at National level in both	
human and animal health.	
Good coverage of local, national and	

























even international media.	
Presence of camera ready messages.	
Toll free line exists for disease	
reporting.	
Contingency plan and funds	
Presence of contingency plan which	Inadequate resources to ensure
was tested in 2017; inputs not yet	adequate preparedness.
incorporated. 11 SOPs developed to	
support the contingency plan.	Delays in release of funds during
	outbreaks.
Contingency plans for zoonotic	
diseases are in place for RVF and	Inadequate funding for
Rabies.	implementation of RVF contingency
Presence of adhoc contingency	plan.
funds.	Inadequate budgetary allocations by
Tulius.	county government for disease
	control activities.
Competent meteorological	Inadequate use of meteorological
department that shares information	data for action.
regularly.	
Presence of bilateral and	Lack of information on procedures
development partners: WHO, World	to use to
Bank, CDC, FAO, Kenya Red Cross	communicate/report/activate the



























Society, USAID and EAC.	EAC Secretariat and what resources
	are available at EAC that can be
	utilized to support Partner States.
Presence of laboratory capacity for	Lack of County capacity for
confirmation at national level.	laboratory testing.
Presence of SOPs for sample	Inadequate supplies for sample
collection, testing and reporting.	collection, transport and testing.
	Delay in confirmation of tests.

WHAT	WHO	WHEN
Strengthen EOC (include veterinary and other	Disease Surveillance and Response Unit (DSRU).	2019
sectors).		
Review contingency plan and update.	ZDU	2019
Review SOPs.	ZDU	2019
Information Management.	Health Promotion Unit, Central Veterinary	2019
	Laboratories (CVL), ZDU, DSRU.	
Resource Mobilization.	MOH/ Ministry of Agriculture, Livestock and	2024
	Fisheries (MALF).	
Strengthen Laboratory Confirmation.	National Public Health Laboratories (NPHLS)/CVL	2019
Referral Supplies.	NPHLS/CVL	2019
Sensitization.	ZDU	2022
Strengthen Surveillance.	DSRU/ Directorate of Veterinary Services (DVS).	2023























Other recommendations

- Incorporates TTX feedback and inputs into the contingency plan.
- Advocate for resource allocation for emergencies and disease outbreaks.
- Develop SOPs that are lacking for implementing the contingency plan; including SOP that clearly indicate the lead agency during emergencies that affect several sectors.
- Develop formal guideline on movement of patients across the border during outbreak response; in case of movement restrictions establish temporary treatment centres.

KENYA: SUB NATIONAL LEVEL

STRENGTHS	WEAKNESSES	OPPORTUNITIES	THREATS
Availability of Emergency	Long process of accessing the funds.	Presence of Ministry East African	In adequate resources and
preparedness plan and contingency		Community.	bureaucracy in accessing available
funds.			funds.
Active disease surveillance system in	Insufficient trained personnel.	Internationals and Regional	Transfer of experts.
place.		Development Partners.	
Availability of protective kits.	Absence of an active multi-sectoral	Directorate of Social Affairs in the	Political interference.
	committee	Ministry.	
Good communication channels in	Lack of use of SOPs.	Existing experts in various fields.	Non-committal attitude from some
place/ administrative channels and			government officials.
timely dissemination of information.			
Presence of multi-sectoral working			Resistance from members of the
group available; animal and human			public.
health professionals, security,			
administrators, political and religious			
leaders.			

























WHAT, HOW	wно	WHEN
Inadequate Human Resource Capital, insufficient	County Public Service Board.	Next Fiscal year 2019-2020 budget.
skilled personnel and lack of succession plan;		
improve human resource capital by engaging		
interns, recruitment of new staff on contracts and		
continuous staff training.		
Lack/irregular usage of SOPs; enhance proper	MOH and the Veterinary department.	Immediately
distribution and usage of SOPs.		
Communication breakdown; improve	Governors and County Commissioners offices.	In three months' time
communication channels by ensuring timely		
dissemination of information and public		
education.		
Lengthy procedures to access contingency funds;		
simplify policies on accessing contingency funds		
and continuous resource mobilization to replenish		
the contingency funds, engage the people		
concerned with contingency funds in		
preparedness and response activities such as		
simulations, meetings and training for them to		
understand the needs.		
Minimal logistics support; facilitate quick access	Head of Supply Chain Management.	Next Fiscal year 2019-2020 budget.
to necessary logistics including store		
management.		



























KENYA: NAMANGA LEVEL

WHAT WENT WELL	WHAT DID NOT GO SO WELL	WHY THE GAPS
Presence of an early warning system by the	Communication barriers; language barriers, some	Presence of bureaucratic systems makes
Meteorological department.	people are unable to access mainstream media.	communication and coordination slower
Wicteorological department.	people are unable to access mainstream media.	leading to slower interventions during an
		emergency.
Presence of public health system where	There may be slow/ delayed intervention by	Some interventions proposed cannot be
Community Health Volunteers report	community and health personnel due to lack of	implemented due to myths and beliefs
information to the local health facilities.	enough resources and capacity.	associated with proposed disease outbreak
		interventions such as quarantine and dipping
		of cattle.
Campaigns/ health education/ Awareness	There may be poor coordination and communication	Lack of adequate funds for response activities
creation is done at the health facility by Public	in between different sectors e.g. animal health/	such as capacity building initiatives and
Health Officer or through announcements/	human health at the grassroots and cross borders.	provision of necessary facilities, materials and
Barraza's through Chiefs (local Administration).		equipment.
Contingency plans/SOPs are available but maybe	There is free movement of people and animals from	Plans are not well implemented.
lacking in some health facilities.	across the border without restrictions.	
	Partner support can be requested for capacity	Contingency plans and SOPs not well
	building and logistics before and during outbreaks but	disseminated.
	there is no standard criteria or it is not clear on how	
	to access partner support at grassroots level/lower	
	levels.	























WHAT	WHO	WHEN
Simplify early warning messages to farmers from	Administration, Extension workers, Community	Immediately
Meteorological department.	Health Volunteers (CHVs).	5/9/2018
		Ongoing
Improve our surveillance capacities.	Medical officers, CHVs, Veterinary Officers, Local	Weekly
	authorities.	
Disseminating RVF contingency and relevant SOPs.	Veterinary officer Namanga, Medical officer	10 th September, 2018
	Namanga.	
Establishing one-health focal person.	Sub-county MOH and Sub county Veterinary.	30 th December, 2018
Improving on coordination at the Ports of Entry.	Immigration officers, Customs officers, Cross Border	30 th December, 2018
	Security forces, other border stakeholders and	
	border committees.	
Use of readily available channels of communication.	Community leaders, Health care workers, Religious	Ongoing
	leaders, Business community.	30 th December, 2018
During outbreaks the community to comply and	Community Health worker, Medical and Veterinary	30 th December, 2018
participate in prevention and control intervention	officers, Community.	
proposed by authorities.		
Lobby for more resources for preparedness and	Health workers, Veterinary officers.	30 th December, 2018
response.		

OTHER RECOMMENDATIONS

- A multidisciplinary approach is paramount during outbreaks. Regularly engage the border management committees and Joint Border Operations Committees in combating cross border outbreaks through notify them on disease outbreaks.
- Timely communication and response should be encouraged; prompt request for support to International organizations and prompt support will facilitate containment of the situation rapidly.

























- Improve methods of disseminating official information concerning alerts on suspected cases, methods of prevention and control of diseases to the lower levels by radio and engaging the village elders who can relay the information through village Barraza's.
- Increase regular cross border patrols.
- Coordination amongst key players is key and never take chances, always be prepared in advance for any emergency.

























WHAT WENT WELL	WHAT DID NOT GO SO WELL	WHY THE GAPS
Existence of surveillance systems for both human	RVF contingency plan is not up to date; requires	
and animals covering reporting, and points of	updating and dissemination to relevant sectors	
entry.	e.g. it is not clear how changes in lead agency will	
	take place during a large-scale emergency and risk	
	communication strategy for RVF is not clearly	
	stated in RVF contingency plan.	
Existence of RVF contingency plan which is	Low awareness of EAC contingency plans and	
multisectoral and an All Hazards Emergency	SOPs; lack of protocols for sharing information	
Response Plan.	between sectors and partner states including	
	reporting to EAC through Ministry of East African	
	Community Affairs; no resources to use to	
	disseminate plans.	
Presence of early warning systems.	Inadequate resources for RVF emergency	
	response; no funds to implement compensation	
	policy for animals.	
Existence of One Health Desk anchored at Prime	Weak Community Based Surveillance and Event	
Minister Office (PMO) for coordination of	Based Surveillance in RVF high risk areas for early	
different sectors.	warning. Real time surveillance is not present in	
	entire country.	
Presence of Public Health Emergency Operation	Inadequate human resources in both human and	
Center for Multisectoral coordination and	animal health sectors; there are few staff at Points	
communication during emergency.	of Entry, and the number of livestock officer is low	
	(the standard is every village should have a	
	livestock officer).	
Existence of Animal Laboratory Capacity for	Lack of designated isolation facilities at points of	























confirming the RVF cases.	entry for human cases and animal holding grounds	
	at high risk borders.	
Strong coordination of partners and their	Lack of clear coordination and response structure	
commitment in supporting emergency	between Emergency Operations Centre and RRT.	
preparedness (WHO, World Bank, CDC etc.)		
	Existence of porous borders.	
	Inadequate Animal vaccine stock.	
	Low sensitization and awareness of Animal disease	
	Act (2007).	
	Lack of cross border regional framework for	
	medical countermeasures and personnel	
	deployment.	

WHAT	WHO	WHEN
Updating and dissemination of National RVF	PMO	By December, 2018
contingency plan.	Support : WHO, CDC,GIZ	
Development of protocols/SOP for sharing	Prime Minister Officer – One Health Desk	By December, 2018
information between key Ministries.		
Dissemination of EAC contingency plans.	EAC	December, 2018
Advocate for establishment and strengthening of	Ministry of Health, Community Development,	As soon as possible
the cross border committees, joint border	Gender, Elderly and Children (MOHCDGEC),	
coordinating committees and community	Ministry of Livestock and Fisheries (MoLF) and	
committees.	Prime Minister's Office Regional Administration	























	and local Government.	
Develop Multisectoral RRT guideline under one	Prime Minister Officer – One Health Desk and Line	By December, 2018
health spirit.	Ministries such as MOHCDGEC andMoLF.	
Conduct resource Mobilization to support RVF	EAC,PMO, Line ministries and Partners	By October 2018
preparedness activities.		

TANZANIA: SUB NATIONAL LEVEL

STRENGTHS	WEAKNESSES	OPPORTUNITIES	THREATS
Presence of surveillance system and	Inadequate One Health Approach		
rapid response team; Passive	during response such as information		
surveillance in place in human	sharing.		
health.			
Capacity for testing both animal	Conflicting information between		
health and human health diseases.	media, social media (Twitter) and		
Sample transportation to central	official report from Ministry of		
Laboratories available.	Livestock.		
Availability of Regional/Subnational	Inadequate surveillance capacity in		
One Health contingency plan.	animal side.		
Activation of Regional emergency	Insufficient resources and poor		
coordination meetings during	infrastructure.		
emergencies.			
	Participants not aware of the		
	existing plans being tested; plans not		



























widely disseminated.	
Plans do not cover what or who is	
the leading agency/sector during	
emergencies involving multiple	
sectors.	
The animal health rarely shares	
information with human health	
sector.	

Gap	Action	Time Frame	Responsible
	Disseminate the plans.	Sep- Nov-18	MoH – Regional Laboratory Technician, Regional Medical Officer (RMO)
	Web based information centre (soft copy).	30/11	МоН
Lack of awareness about the plan.	Read and familiarize with the plan and conduct simulations at sub national level.	Mid Dec - 2018	Each RRT
	Conduct inventory of the RRT member and orient them on the plans and SOPs.	Mid Dec - 2018	RMO
Insufficient consideration of the Risk	Include risk analysis as a fundamental component of the plan.	Mid Dec - 2018	RRT
Assessment/Analysis approach.	Orient the RRT on how to conduct Risk Analysis/Risk Assessment.	Dec-18	RMO



























	Conduct Rapid Assessment on regular basis to identify early warning signs for emergency.	Jan-19	RMO
Failure to accommodate key issues	Review the plans and accommodate all key issues such as command system and lead agency.	End - Jan 2019	MoH Regional Administrative Secretary
on response.	Create the true one health team.	Oct-18	MOH Regional Administrative Secretary/District Executive Director
	Create shortcuts for information sharing.	Nov-18	EAC
	Implement the institution framework for EAC cross border surveillance of 2011.	Dec-18	EAC
	Activate cross border surveillance committee to meet monthly and share the proceedings.	Jan-19	EAC
Fragmented human – animal health surveillance systems.	Rollout and operationalize the community based surveillance system building on AMREF project in Ngorongoro and Longido.	Feb-19	МоН
	Activate and link the community Animal Health Workers to the Community Based Surveillance.	Feb-19	RAS
	Introduce incentives to Community health workers. Increase the awareness/health	Mar-19	МоН

























education of the community on the	
risk of epidemics through building	
capacity of community health	
workers to undertake their roles.	

OTHER RECOMMENDATIONS

- a) Review the plans to include the missing issues identified during TTX e.g. state leading agency during outbreaks/events that affect several sectors.
- b) Encourage formal and informal channel of information between the two countries; Formal strengthen Cross border surveillance committees; *Informal* - friendly information exchange between experts at the borders.
- c) Restrict transfer of patients during outbreak by utilizing the existing institutional framework like EAC and bilateral agreements between the two countries to facilitate and coordinate recruitment of health care workers and establishment of treatment centers across the border during cross border outbreaks.

LESSONS LEARNED

- a) Without clear plans it would be very difficult to effectively handle emergencies.
- b) Putting plans and SOPs into practice is mandatory for effective emergency management this should be through regular exercises that will ensure that people are familiar with the content of the plans and appreciate their usefulness.
- c) It is paramount to have very clear coordination mechanisms which are well understood for effective emergency response.
- d) Prompt vaccination of animals plays an important role in prevention of epidemics.

























TANZANIA: NAMANGA LEVEL

WHAT WENT WELL	WHAT DID NOT GO SO WELL	WHY THE GAPS
Good communication and good team work across	Although communication maybe good, it may not	International Organisations such as WHO are
the borders/two countries. When there is an	be very clear to other multiple sectors engaged in	required to come and support in times of crisis
imminent danger of outbreak around the borders	preparedness and response.	but there is a problem of timing and the channel
competent authority share information and plan		through which they should be invited;
course of action through the "Ujirani+ mwema"	There is a lot of false belief and myths with RVF	bureaucracy.
meeting where experts, the community leaders,	outbreak. Sometimes information shared is not	
government officials and people meet and	verified in terms of the origin; if it's an authentic	
information, education and planning is	source.	
conducted.		
	The current communication channels/set up is	
	not set to deal with the speed of the current	
	social media; it is difficult to counter the mass	
	information spread by the social media.	
Contingency plan and SOPs present and in use.	The SOPs are not designed to deal with a crisis of	
	the magnitude and effect outlined in the TTX.	
Presence of District Emergence Committee and	Alerts are usually shared but the information may	
cross border committee.	not reach the entire community. Public Health	
	Education to community is inadequate.	
Presence of Veterinary Laboratory and diagnostic	Component of response is there but not well	
capacities.	prepared. Our boarder ports are not designed and	
	equipped to deal with such an outbreak.	
	Surveillance was poor and the local health centres	
	are not designed and equipped to quickly respond	



























to outbreaks.	
Our border ports are not designed and equipped	
to deal with RVF outbreak. The port of entry lacks	
quarantine facilities/holding facilities to hold	
suspected animals.	
Inadequate human resource.	
Porous of border which allow free movement of	
animals from one country to another.	

- a) The emergency committees should be strengthened and sensitization activities should be conducted on the available contingency plans and SOPs.
- b) Heads of departments should identify various SOPs, instruments and operational guidelines utilized by different sectors and circulate them widely to all sectors.
- c) Information to be shared should be structured in a format and language which is easily understood by the different sectors/displines and levels involved in Emergency preparedness and response. Information strucuture and content should be easily understood by common Mwanainchi and community and tribal leaders should be involved in information dissemination.
- d) Head of border committee to organize regular cross boarder meetings.
- Heads of Departments to review/filter information before it is shared widely.
- Conduct resource mobilize to build an animal quarantine facility/holding pen at the point of entry.



























EAC LEVEL

STRENGTHS	WEAKNESSES	OPPORTUNITIES	THREATS
EAC has the mandate to coordinate as per EAC Treaty.	Lack of in-house awareness on the contingency plan and EAC Regional Strategy on Prevention and Control of Transboundary Animal and Zoonotic Diseases (TAD); the documents have not been disseminated effectively.		Political instability.
Strong expertise and easy access to relevant sectors in One Health.	Inadequate staffing.	Political will.	
Cooperation within and beyond the region including International Development Partners.	Not yet enough buy in at the top management on the contingency plan and TAD.	Regional contingency plan available.	
	Lack of financial resources.	Pandemic Preparedness identified as priority issue even across departments.	
	Limited mandate of EAC which is only coordination and advice.	One Stop Border Post has enhanced border management.	
	Poor information flow within and between departments.	Pandemic Preparedness as a drover for regional integration	























	Recent outbreaks emphasize the	
	need for regional integration.	

WHAT, HOW	WHO	WHEN
Staffing		
 Establish the gaps and the skills mix Develop database/pool of experts in Partner States Mobilize resources to support key staff Long term requirements. 	EAC Director of Human Resource and Administration (DHRA) EAC/Partner States EAC/Partner States	1 year 6 months 1 year
	DHRA/Council of Ministers	2 years
Financial resources e.g. no Emergency Fund thus need to set aside some resources to support the contingency plan.		
 Develop a strategic plan and budget (5 years) Organize a donor round table. 	One Health; Health, Agriculture, trade departments EAC Secretary General, GIZ	1 year
Undertake sensitization		



























EAC level	One Health	6 months
Partner State levelDevelopment partners.	EAC	2 years 2 years
Limited mandate		, , , , , , , , , , , , , , , , , , , ,
 Finalize protocol on cooperation in Health. Finalize Institutional framework for Cross 	Partner States and EAC	5 years
Border Disease Surveillance.	EAC	1-2 years

KEY INFORMATION TO PARTNER STATES FROM EAC DISCUSSIONS

- EAC activation/triggers are when there is risk of cross border spread, risk of the disease becoming an international concern; disease is within EAC list of priority epidemic prone diseases and when it is a highly pathogenic disease. These should guide Partner States in requesting for support from EAC.
- Criteria of acceptance/rejection of request for support by EAC; should conform to the EAC Treaty provisions and principles and it covers all countries (inclusivity).



























Annex B: Composition of Steering Group and Exercise Management Group

Function	Name	Organization	Main responsibility
Convener	EAC Secretariat	EAC	Project
of TTX	Head of the Health		management
	Department		
TTX-Steering	DamascentKabanda	EAC Trade	
Group (SG)	Trade Economist		
	Fahari Gilbert Marwa	EAC Agriculture	
	Principal Agricultural		
	Economist		
	Dr Michael Katende	EAC Health	
	Coordinator EAC Integrated		
	Health Programme		
	Pauline	MEACA Kenya	
	NandakoNafulaKituyi		
	Ministry of East African		
	Community Affairs Namanga		
	Not nominated (N.N.)	Veterinary Services	
	Directorate Veterinary	Kenya	
	Services		
	N.N.	Military Kenya	
	Military		
	Edward A. Komba	MEACA Tanzania	
	Ministry of East African		
	Community Affairs		
	Dr Mary ArchsonMakata	MOHCDGEC Tanzania	
	Ministry of Health,		
	Community Development,		
	Gender, Elderly and Children		
	N.N.	Veterinary Services	
	Directorate Veterinary	Tanzania	
	Services		
	N.N.	Military Tanzania	
	Military		
	Frederik Copper	WHO Headquarters	
	Team Lead a.i.		
	Department of Country		
	Health Emergency		
	Preparedness & IHR		



























Dr Thomas Dulu	OIE	
Programme Officer		
Sub-regional representation		
for Eastern Africa		
Dr Irene Lukassowitz	GIZ	
Project Manager Support to		
Pandemic Preparedness in		
the EAC Region		

Exercise	Hilary KagumeNjenge	WHO	Lead facilitator
Management	Simulation Project		
Group (EMG)	Coordinator		
	Allan Bell	WHO	Lead facilitator
	Specialist Consultant		
	Dr Grace Saguti	WHO Tanzania	Lead facilitator
	Disease Prevention and		
	Control Officer		
	Dr. David Balikowa	EAC Agriculture	Facilitator
	Senior Livestock Officer		
	Florian Mutabazi	EAC Communications	Facilitator
	Communications Officer		
	Dr Willy Were	ECSA HC	Facilitator
	Medical Epidemiologist		
	Dr James	Veterinary Services,	Facilitator
	NyongesaWakhungu	Kenya	
	Veterinary Officer Namanga		
	Dr LyndahMakayoto	MoH, Kenya	Facilitator
	Medical Epidemiologist		
	N.N.	Animal Health, Tanzania	Facilitator
	Animal Health		
	Dr Vida Makundi Mmbaga	MOHCDGEC, Tanzania	Facilitator
	Epidemiologist		
	Dr George Cosmas Kauki	MOHCDGEC, Tanzania	Facilitator
	Medical Doctor,		
	Epidemiologist		
	Dr FasinaFolorunso, ECTAD	FAO	Facilitator
	Country Team Leader		
	Timothy Wesonga,	GIZ/EPOS	Facilitator
	Preparedness and One		
	Health Advisor		



























Support	Hannah Oyss	GIZ	Support;
	Upendo Maeda		Administration and
	NeemaChande		Finance

Steering Group Terms of Reference

- a) Oversee the process
- b) Liaise with all relevant stakeholders
 - a. upwards (all the way up to the presidency) and downwards (all the way down to the communities);
- c) Convey content and process information;
- d) Nominate and involve people distributing roles and responsibilities;
- e) Approve the proposed One Health scenario;
- f) Approve the venue for the table top exercise;
- g) Approve the purpose and scope of the TTX;
- h) Contribute to and approve the evaluation of the TTX.

The Steering Committee will be evaluated and revised according to needs for the FSX.

Exercise Management Group Terms of Reference

- a) Develop the scenario;
- b) Plan the simulations in detail;
- c) Identify active participants;
- d) Assign roles and responsibilities;
- e) Manage procurement, logistics, admin & finance;
- f) Coordinate and implement the simulations;
- g) Prepare the venues;
- h) Brief the exercise participants.



























Annex C: TTX Concept Note

























EAST AFRICAN COMMUNITY: CONCEPT NOTE FOR JOINT CROSS BORDER TABLE TOP EXERCISE

Date of simulation: 4-5 September 2018

Mt Meru Hotel, Arusha, Tanzania

1. Introduction

The East African Community (EAC) Secretariat will convene a cross-border simulation exercise in two parts between September 2018 and June 2019. It will start with a Table Top Exercise (TTX) on 4-5 September 2018 and followed by a Field Simulation Exercise (FSX) in June 2019. The FSX will build on the TTX and will be designed around an escalated scenario.

This exercise concept note focusses on the TTX only. It provides a broad overview of the simulation context. It outlines what needs to be achieved and how. The overall purpose of this document is to provide a conceptual framework around the development and implementation of the planned exercise. It will provide background information on the task-based Steering and Exercise Management Groups, date and venue of the simulation, its purpose, scope, objectives, an overview of the scenario, a list of proposed participants and time frame.

The concept note gives the planning team the authority to formally begin planning the activities. It is approved by the EAC Secretariat's Department of Health, based in Arusha, Tanzania, as the convener of the exercise. The TTX implements a decision taken by the Sectoral Council of Ministers of Health in March 2015. It directed the EAC Secretariat to conduct a cross-border simulation exercise at the Namanga border between the Republic of Kenya and the United Republic of Tanzania. In the same report, the Sectoral Council urged Partner States to establish and/or strengthen Port Health Services on the "One Health" approach at the Points of Entry (PoE).

While Kenya and Tanzania will be the main implementers of the exercise, representatives from Burundi, Rwanda, South Sudan and Uganda will also be invited to participate actively in the simulation.



























2. Background

Simulation exercises provide an effective means of monitoring, testing and strengthening the operational readiness to respond to public health emergencies. With the adoption of the International Health Regulations (IHR) by the World Health Assembly in May 2005, states agreed to develop, strengthen and maintain public health core capacities for prevention, surveillance, control and response at designated PoEs as specified in IHR Annex 1. The proposed simulation offers a unique opportunity to assess the capacity of EAC Partner States to prepare and respond to public health events within the principle of One Health at all levels of health care. This is especially important in today's interconnected world where diseases can spread more quickly and easily across borders than ever, as evidenced by recent outbreaks.

The planned TTX is based on lessons learnt and recommendations from East African experts who were deployed to West Africa to fight the Ebola Virus Disease (EVD) outbreak in 2014/2016. They highlighted the need for regular exercising, culturally adapted risk and crisis communication in the prevention and mitigation of and response to outbreaks of infectious diseases of public health concern and also for the application of a multi-disciplinary "One Health" management approach in this fight. They further recommended to involving the military, communities and the media from the beginning.

The TTX will take place at Mt. Meru Hotel, Arusha, Tanzania on 4-5 September 2018. It is supported by the Support to Pandemic Preparedness in the EAC Region project that GIZ implements on behalf of the German Government. The World Health Organization's (WHO) Country Preparedness and IHR Department will lead and coordinate the planning, design, organisation, realisation and postprocessing of the exercises in line with its mandate.

A stakeholder meeting with representatives started the TTX planning process in July 2018. The participants established a TTX-Steering Group (SG) and an Exercise Management Group (EMG) (Annex A), selected the members and tasked the groups with preparing the exercise on the ground. As the convener of the exercise, the EAC Secretariat, represented by the Head of Health Department, is responsible for the overall planning, conducting and evaluation of the TTX. The EMG assists with assigned tasks and responsibilities in the preparation, design and realisation of the simulation. The scenario was approved by the TTX-Steering Group that was established and mandated by the EAC Simulation Exercise Stakeholder Meeting held on 12-13 July 2018, at the EAC Headquarters in Arusha, Tanzania.

SG and EMG comprise representatives from the EAC Secretariat as the convener, from the two actively involved Partner States, from the Eastern, Central, Southern African Health Community (ECSA-HC), WHO as the lead coordinator and implementer, the World Organisation for Animal Health (OIE) and the United Nations Food and Agriculture Organization (FAO/ECTAD) to assure implementation of the One Health approach. The members that represent the actively involved Partner States in both groups were officially nominated by Kenya and Tanzania.

























3. Partnership and commitments

Further international partners in the exercise are the US Centres for Disease Control and Prevention (CDC), the United States Agency for International Development (USAID), One Health Central and Southern Africa (OHCEA), Public Health England (PHE) and the German Federal Friedrich Loeffler Institute for Research on Animal Health. The international organisations will function as observers and assessors together with the members of the TTX-Steering and Exercise Management Groups, while the participants from Kenya and Tanzania and representatives from the other EAC Partner States are actively involved in the exercise. The success of this cross border TTX will depend on the effective collaboration of all these participants.

4. Purpose, Scope, Objectives and Expected Results

Purpose

The purpose of the cross border TTX is to assess and further enhance the level of outbreak preparedness in the East African region and status of implementation of IHR. Therefore, national emergency preparedness and response plans, the regional contingency plan, the regional risk and crisis communication strategy that is currently being developed and respective Standard Operating Procedures (SOPs) will be validated. The TTX will familiarize participants on their roles and responsibilities including risk and crisis communication, multiple stakeholder coordination, logistics, administrative processes, management and leadership as well as financing a response.

Scope

The table top will simulate a cross border Rift Valley Fever outbreak, aggravated by environmental factors and with impact on humans and animals, lives and livelihoods, agriculture, trade and tourism and the economy as a whole. Infections and deaths will trigger the activation of national and regional preparedness and response mechanisms emphasising the importance of the One Health approach and of appropriate risk and crisis communication. The TTX will be designed to validate policies, plans and procedures for event detection, alert and response capacities and the roles of One Health stakeholders to address the outbreak, including the Jomo Kenyatta International Airport in Kenya and the Kilimanjaro International Airport in Tanzania.

The TTX will focus on coordination at the national level and sub-national levels, with participation from the district/sub-county and regional/county levels including the EAC Secretariat. As part of capacity building, the exercise will also play a key role in familiarising exercise participants with existing policies, plans and procedures for preparedness and response. Key documents to guide the exercise development will be Rift Valley Fever contingency plans as well as overall national and regional contingency plans.

Objectives

The EMG will develop the simulation exercise, the anticipated actions and the evaluation criteria based on key reference documents and in line with the agreed specific objectives which are:

To identify strengths and weaknesses in regional and national emergency preparedness and response plans and build capacity;



























- To validate the regional SOPs for pandemic preparedness and risk & crisis communication;
- To assess One Health capacities at Points of Entry;
- To capture best practises and ensure transfer of lessons learned to the EAC community and other regional economic communities and African regions

Expected Results

The following are the expected results of the TTX:

- a) Participants actively practice and reinforce their knowledge of Public Health Emergencies,
- b) Participants are familiar with and can apply the national and regional instruments on outbreak control and management,
- c) Participants know the different disease emergency response mechanisms,
- d) Participants know and practice their roles and responsibilities,
- e) Strengths and weaknesses of the existing plans identified,
- f) Action plans developed for follow up.

5. Scenario

The scenario of a cross-border Rift Valley Fever (RVF) outbreak will cover a simulated period of 6 months. Infections and deaths among animals and humans will be reported in different parts of Kenya and Tanzania. The scenario will include elements of public anxiety, spread of rumours, intense media interest with press releases, press conference and the need for inter-sectoral coordination.

The scenario will be built and implemented around three stages namely: Event detection, alert and response. It will depict the normal chain of events of a typical RVF outbreak with surveillance and metrological reports, dry season, heavy rainfall/floods, animal abortions and deaths, restricted animal movement and bans on trade of animal and animal products followed by first human infections and fatalities. To build capacity and orient participants on available risk and crisis communication (RCC) instruments, a 'drill' or practical experience around RCC will be incorporated in the TTX.

6. Key reference documents

The following documents were identified as key references for the TTX:

National level Kenya and Tanzania

- a) National contingency plan for Rift Valley Fever
- b) All Hazard Public Health Emergency Preparedness and Response plan (draft version Kenya)
- c) National Disaster Management Act
- d) Animal disease Act

EAC regional level

a) The East African Community Regional Contingency Plan for Epidemics Due to Communicable Disease, Conditions and Other Events of Public Health Concern 2018-2023

























- b) EAC Regional Strategy on Prevention and Control of Transboundary Animal and Zoonotic Diseases
- c) EAC Protocol on Sanitary and Phytosanitary Measures
- d) EAC SOPs (Pandemic preparedness, risk and crisis communication)
- e) EAC Disaster Risk Reduction Strategy

International level

- a) International Health Regulations 2005
- b) The OIE Terrestrial Animal Health Code

7. Methodology

The planned TTX will be a discussion guided by one or more facilitators around an exercise scenario or exercise narrative. The discussions and brain storming sessions will enable participants to solve problems as a group. The problems will be tackled one at a time and talked through without stress. The participants will not perform the actual tasks required in order to respond to the events, but explain them based on their knowledge of the national response and regional plans and their experiences. The TTX may consider using some skills tests where necessary like correct entry of surveillance reports or adequate responses to journalists. Participants will have the opportunity to practice some core elements of their emergency management plans and resources.

The facilitators will share the scenario and simulated events with the participants during the TTX through a series of (power point) slides and handouts which develop the scenario from the initial report of a suspect case through to response activities. In the slides, problem statements will be presented to the participants for discussion. The participants will be grouped into 3-4 groups covering various levels of interest in the scenario such as district, regional and national levels.

The simulation will go on for 4-5 hours and conclude with a debriefing session to enable participants to learn from the group experience and to enable planners to take forward lessons learnt and to improve systems and processes.

Evaluation

The success of a table top exercise largely depends on the feedback from participants during the debriefing sessions and the impact this feedback has on the evaluation and revision of policies, plans and procedures. Evaluation process will be conducted by observers and assessors drawn from different international organizations and EMG. The evaluation will involve observing the exercise activities and recording the activities of the group against the objectives and the expected actions/outputs for each of the problem statements that detail the scenario.

In order to objectively evaluate an exercise or an actual response the evaluation process needs to be thorough and organised. The evaluation indicators and the evaluation strategy will be developed by the EMG. Evaluation activities will take place in each of the stages of the exercise, the planning phase, the actual conduct of the exercise and the post-exercise phase.



























8. Exercise Support Team

Members of the tasked-based Steering Group, of the Exercise Management Group and of regional and international organisation will serve as observers and assessors during the TTX.

9. Operational issues

Finances and project costs

The simulation project is facilitated by WHO under a financing agreement with GIZ. WHO will pay for flights, transport, accommodation, venue and conference package. DSA will be paid according to GIZ's financing rules and regulations. International organisations and agencies are expected to cover

their own costs. The OHCEA has pledged to support OHCEA focal points to attend the TTX. Funding requests have been made to other development partners to support the simulation exercises.

Project monitoring, evaluation and reporting

In order to monitor and evaluate the exercise objectively, the monitoring and evaluation process will be incorporated from the start. The evaluation strategy will be developed by the EMG and will be applied during the entire project. Specific evaluation tools will be developed and utilized during the TTX. The TTX evaluation will be based on observation of structures, process and outcomes at each section of the exercise. The evaluation team will capture and report discussion points from participants related to the exercise purpose and objectives in the form of solutions, comments, recommendations and ideas to improve preparedness and response.

The EMG supported by the observers and assessors will develop an exercise report based on observations and information gathered from evaluator forms, participant four-corner activity and participant forms. The report will be shared with the Exercise Steering Group for review and approval and then submitted to the EAC Secretariat for wide circulation and follow up of recommendations by Partner States.

10. Participants

The TTX is primarily targeted at a total of 65 participants. These will be participants that are involved in preparedness and response from the EAC Secretariat and the two actively involved Partner States Kenya and Tanzania. The majority of the participants will be drawn from the Namanga border region. Two representatives each from Burundi, Rwanda, South Sudan and Uganda will be invited to participate in the exercise. The participants represent the One Health approach and come from regional, national, country and district levels.



























Timeline 11.

Below table provides an overview of the key planning activities and tasks to be completed by date.

No.	Activity Description	Jul	Jul -	Aug	Aug	Aug	Sept	Sept	Sept
		22-28	Aug	5-11	12-18	19-25	2-3	2-8	9-15
			29-4						
1	Confirmation of EMG								
2	Finalization of Exercise Concept Note								
3	Scenario narrative finalised								
4	Invitation sent to participants and sensitization of partner state								
	authorities/sectoral heads								
5	Admin & Logistic task list developed								
6	Confirmation of participants received								
7	Evaluation checklist completed								
8	Exercise venue selected and reservation made for use from 4 th Sept								
9	Admin & Logistics note send to participants								
10	Participant briefing finalised								
11	TTX presentation and injects finalised								
12	Venue set-up on 3 rd Sept								
13	Exercise conducted								
14	Exercise de-briefed								
15	Exercise report finalised and disseminated								



























Annex D: Composition of Steering Group and Exercise Management Group

Function	Name	Organization	Main responsibility
Convener	EAC Secretariat	EAC	Project
of TTX	Head of the Health Department		management
TTX-Steering	Damascent Kabanda	EAC Trade	
Group (SG)	Trade Economist		
	Fahari Gilbert Marwa	EAC Agriculture	
	Principal Agricultural Economist		
	Dr Michael Katende	EAC Health	
	Coordinator EAC Integrated Health		
	Programme		
	Pauline NandakoNafulaKituyi	MEACA Kenya	
	Ministry of East African Community		
	Affairs Namanga		
	Not nominated (N.N.)	Veterinary Services	
	Directorate Veterinary Services	Kenya	
	N.N.	Military Kenya	
	Military		
	Edward A. Komba	MEACA Tanzania	
	Ministry of East African Community		
	Affairs		
	Dr Mary ArchsonMakata	MOHCDGEC	
	Ministry of Health, Community	Tanzania	
	Development, Gender, Elderly and		
	Children		
	N.N.	Veterinary Services	
	Directorate Veterinary Services	Tanzania	
	N.N.	Military Tanzania	
	Military		
	Frederik Copper	WHO Headquarters	
	Team Lead a.i.		
	Department of Country Health		
	Emergency Preparedness & IHR		
	Dr Thomas Dulu	OIE	
	Programme Officer		
	Sub-regional representation for		
	Eastern Africa		
	Dr Irene Lukassowitz	GIZ	



Project Manager Support to	
Pandemic Preparedness in the EAC	
Region	

Exercise	Hilary KagumeNjenge	WHO	Lead facilitator
Manageme	Simulation Project Coordinator		
nt Group	Allan Bell	WHO	Lead Facilitator
(EMG)	Specialist Consultant		
	Dr Grace Saguti	WHO Tanzania	Lead facilitator
	Disease Prevention and Control		
	Officer		
	Dr. David Balikowa	EAC Agriculture	Facilitator
	Senior Livestock Officer		
	Florian Mutabazi	EAC	Facilitator
	Communications Officer	Communications	
	Dr Willy Were	ECSA HC	Facilitator
	Medical Epidemiologist		
	Dr James NyongesaWakhungu	Veterinary Services,	Facilitator
	Veterinary Officer Namanga	Kenya	
	Dr LyndahMakayoto	MoH, Kenya	Facilitator
	Medical Epidemiologist		
	N.N.	Animal Health,	Facilitator
	Animal Health	Tanzania	
	Dr George Cosmas Kauki	MOHCDGEC,	Facilitator
	Medical Doctor, Epidemiologist	Tanzania	
	Dr FasinaFolorunso, ECTAD	FAO	Facilitator
	Country Team Leader		
	Timothy Wesonga, Preparedness	GIZ/EPOS	Facilitator
	and One Health Advisor		
Support	Hannah Oyss	GIZ	Support
	Upendo Maeda		



Annex E: TTX Agenda

























CROSS BORDER TABLE TOP (TTX) SIMULATION EXERCISE

Agenda (as of 4 September 2018)

The EAC region has experienced several outbreaks of infectious diseases including Ebola, Rift Valley, Marburg and Crimean Congo Haemorrhagic fevers, Cholera, Polio, Hepatitis A and B and many more. 6 out of 10 are zoonoses, diseases which are transmitted between animals and humans. In order to prevent outbreaks that can jeopardize public health, economic stability and the lives and livelihoods of the people in the EAC region, Partner States need to be prepared. Simulation exercises play a key role in analysing the state of pandemic preparedness and response capacities. They help to identify strengths and weaknesses and the necessary corrective actions.

Against this backdrop, the EAC Secretariat will conduct a two-part cross-border simulation that starts with a cross-border table top exercise (TTX) on 4/5 September 2018 and continues with a cross-border field simulation exercise (FSX) in June 2019. The TTX will involve representatives from the EAC Partner States, especially from Kenya and Tanzania, and follow the One Health approach. The simulation aims at assessing the preparedness for outbreak prevention and response and at testing regional and national contingency plans and standard operating procedures as well as compliance with the International Health Regulations.

The simulation will be facilitated by the Deutsche Gesellschaft für Internationale Zusammenarbeit (GIZ) GmbH on behalf of the German Government through the "Support to Pandemic Preparedness in the EAC Region" (PanPrep) project. The World Health Organization (WHO) will lead and coordinate the process. Further international organisations will cooperate in the exercise to join forces and utilise synergies. The TTX will take place on **4/5 September 2018**.

Where Arusha, Tanzania, Mt Meru Hotel

When 4/5 September 2018

Who about 100 participants from

- Partner States (especially Kenya and Tanzania);
- EAC Secretariat;
- ECSA-HC;
- WHO, OIE, AU, CDC, DTRA, FAO, FLI, OHCEA, PHE
- GIZ and KfW



The TTX aims to

- To identify strengths and weaknesses in regional and national emergency preparedness and response plans and build capacity;
- To validate the regional SOPs for pandemic preparedness and risk & crisis communication;
- To assess One Health capacities at Points of Entry;
- To capture best practices and ensure transfer of lessons learned to the EAC community and other regional economic communities and African regions

Facilitation

The meeting will be facilitated by WHO under a financing agreement with GIZ.

Expected outcomes of the TTX

The main outputs of the TTX will be:

- Participants actively practice and reinforce their knowledge of Public Health Emergencies,
- Participants are familiar with and can apply the national and regional instruments on outbreak control and management,
- Participants know the different disease emergency response mechanisms,
- Participants know and practice their roles and responsibilities,
- Strengths and weaknesses of the existing plans identified,
- Action plans developed for follow up.

DAY 1, 4 September 2018 - TTX

08:00 - 08:30	Registration					
08:30 - 09:30	Opening session – Welcoming remarks and round of introduction					
	 Welcome by EAC Secretariat 					
	Welcome by GIZ					
	 Welcome by WHO 					
	 Welcome by Host Country 					
	 Welcome by Chair of Partner States and opening of the meeting 					
09:30 - 10.00	Background of TTX					
	Pandemic Preparedness Project					
	 Overview of TTX concept note 					
	Dr Irene Lukassowitz (GIZ); Hilary Kagume (WHO)					
10:00 – 10:30	HEALTH BREAK					
10:30 - 11:00	Overview of TTX					
	 Objectives of exercise/ definitions/ instructions 					
	 Introduction of observers, assessors and formation of groups 					



	 Introduction to scenario Hilary Kagume (WHO), Timothy Wesonga (GIZ/EPOS)
11:00 – 13:00	Start of TTX Exercise Part One WHO, Exercise Management Group (EMG)
13:00 – 14.00	LUNCH BREAK
14:00 – 16.00	Exercise Part Two
	WHO, EMG
16:00 – 16.30	HEALTH BREAK
16:30 – 17.30	Exercise Part Three
	WHO, EMG
17:30 – 17:45	Wrap up of day 1
	Hilary Kagume (WHO)
18.45	End of Day 1

DAY 2, 5 September 2018 – TTX Evaluation

08:00 - 09:00	Review day 1 Timothy Wesonga (GIZ/EPOS)
09:00 – 10:00	Presentation and feedback from Observers and Assessors; Groups 1, 2 Team leaders Groups 1 & 2
10:00 – 10:30	Plenary Discussion All
10:30 - 11:00	HEALTH BREAK
11:00 – 12:00	Presentation and feedback from Observers and Assessors; Groups 3, 4 Team leaders Groups 3 & 4
12:00 – 12:30	Plenary Discussion All



12:30 – 13:30	LUNCH BREAK
13:30 – 14:15	Exercise Part Four – Drill
	Kenneth Byoona (GIZ), WHO, EMG
14:15 – 15:15	Drill evaluation
	All Observers and Assessors
15:15 – 15:40	Debrief: Four corners and plenary presentation
	Debrief: Evaluation – questionnaire
15:40 – 16:00	Way forward, wrap up and closing
	Dr Irene Lukassowitz (GIZ) & Timothy Wesonga (GIZ/EPOS)
16:00 – 16:15	HEALTH BREAK
16:15 – 17:30	Report writing - finalisation and adoption of the report
	Hannah Oyss (GIZ), EAC Secretariat & Partner States
17:30	End of the meeting



Annex F: LIST OF PARTICIPANTS

EAC CROSS BORDER TABLE TOP EXERCISE, 4/5 SEPTEMBER 2018, Mt. MERU HOTEL ARUSHA, TANZANIA

Burundi		Kenya	
	Not participating	1.	Abel Morang'aNyangweso
			Ministry of Tourism
Rwanda			Email:abel.nyangwesi@tourism.go.ke/
1.	DrIsidore Gafarasi Mapendo		abelnyangweso@yahoo.com
	Veterinary Doctor		Tel: +255 721 761 588/ +255 726 774 212
	Rwanda Agriculture and Animal	2.	Dr AthmanJumaMwatondo
	Resources Development Board		Medical Epidemiologist
	Email: <u>igafarasi@gmail.com</u>		Zoonotic Disease Unit, Ministry of Health
	Tel: +250 788 503 589		Email: amwatondo@yahoo.com
			Tel: +254 721 579 276
South Suda	n	3.	BramwelMuteshiShivogah
1.	Angelo Goup Thon Kuoch		Clearing Agent
	Laboratory Focal Person Emergency		Ministry of East African Community Affairs
	Preparedness & Response		Email: darlasbram@yahoo.com
	Ministry of Health		Tel: +254 722 717 313
	Email: majakdegup99@gmail.com	4.	Brenda ShisiaSambili
2.	Dr MaturAlembanyiGoljokMamer		Community Youth Leader
	Director for Vector and DiseaseControl		Email: <u>bsambili@yahoo.com</u>
	Ministry of Livestock and Fisheries		Tel: +254 708 377 590
	Email: m.alembany@gmail.com	5.	Caroline KarambuMbogori
	Tel: +211 920 439 553		Medical Laboratory Scientist
			Ministry of Health
Uganda			Email: carombogori@yahoo.com
1.	Dr EldardMabumba		Tel: +254 723 324 038
	Principal Medical Officer	6.	Dennis MbalwaBarasa
	Ministry of Health-Integrated Disease		Chicken Farmer
	Surveillance and Response Framework		Email: mbdennis5@gmail.com
	Email: eldabumba@gmail.com		Tel: +254 720 019 905
	Tel: + 256 772 670 319	7.	Elizabeth Merab
2.	Kenneth Mugabi		Senior Health Reporter Nation Media
	Veterinary Expert		Group
	Ministry of Agriculture, Animal		Email: elizabethmerab@gmail.com
	Industry and Fisheries		Tel: +254 711 908 250
	Email: kmugab@gmail.com	8.	Eric Jason Mose
	Tel: +256 772 446 478		Medical Lab Technician
			Namanga Health Center



	Email: ericjmose@gmail.com		Tel: +254 722 175 840
	Tel: +254 723 898 318	18.	Kennedy MwangangiMakhya
9.	Dr Francis K. Migwi		Port Health Namanga
	Veterinary Expert		Email: kenmwama@gmail.com
	Email: migwifk@gmail.com		Tel: +254 708 956 397
	Tel: +255 721 383 891	19.	Keria Ole Mantina
10.	Geoffrey GitauMukora		Cross Border Traders Association
	Veterinary Expert		Community Leader Namanga
	DVS-Kabete		Email: keria680@gmail.com
	Email: mukoragg@gmail.com	20.	Lucas MakauMuveu
	Tel: +254 723 585 800		Veterinary Border Inspector
11.	Jackson M. Ntipapa		Namanga OSBP
	Livestock Farmer		Email: lucasmuveu@gmail.com
	Tel: +254 727 634 051		Tel: +254 713 475 108/ +254 734 758
12.	Jacob MatayianMeja		904
	Clinician	21.	Dr LyndahMakayoto
	Namanga Health Center		Medical Epidemiologist
	Email: jacobmeja5@gmail.com		Ministry of Health - Disease Surveillance
	Tel: +245 723 946 775		and Response Unit
13.	James NkoninaPeli		Email: makayotto@gmail.com
	Public Health Officer – Namanga		Tel: +254 720 257 691
	Country Department of Health	22.	Musa Meteme Ole Letoya
	Email: nkoninapeli@gmail.com		Public Health Expert
	Tel: +254 713 292 670		Country Department of Health
14.	Dr James NyongesaWakhungu		Email: <u>letoya.musa68@gmail.com</u>
	Veterinary Officer		Tel: +254 722 294 309
	Directorate of Veterinary Services	23.	Omar Awadh Abeid
	Email: jameswakhungu@gmail.com		E- Commerce Representative
	Tel: +254 721 766 361		Email: <u>o.a.abeid@gmail.com</u>
15.	Joseph AkumaOnwong'a		Tel: +254 723 944043
	Principal Public Health Officer	24.	Pauline NandakoNafulaKituyi
	Ministry of Health		Ministry of East African Community
	Email: jonwonga03@gmail.com		Affairs Namanga
	Tel: +254 722 468 500		Email: nafula.pauline@gmail.com
16.	Joseph IreriKarani		Tel: +254 707 112 750/ +254 718 625
	Immigration Officer		380
	Immigration Department	25.	Dr Rinah SitawaWangila
	Email:nthambirii@yahoo.com		Epidemiologist
	Tel: +254 725 204 638		Directorate of Veterinary Services
17.	KaltumaShukriElmi		Email: sitawarinah@gmail.com
	Nurse	25	Tel: +254 721 274 321
	NamangaHealth Center	26.	Robert MariitaOndara
	Email: Kshookry@gmail.com		Laboratory Expert



Ministry of Health

Email: robertmariita.rm@gmail.com

Tel: +254 721 643 059

27. Shamos Abdirahman Hasan

Imam

Email: shamosabdirahman@gmail.com

Tel: +254 722 463 577

28. Teresia Jane WairimuThuku

Registered Mental Health Nurse/

Counselling

Ministry of Health

Email: terryhealthcare@gmail.com

Tel: +254 721 497 506

29. Wycliffe Matini

Health Promotion and Communication

Focal Point

Ministry of Health

Email: wkmatini@gmail.com

Tel: +254 704 114446

30. Zephanialrura

Medical Laboratory Epidemiologist

Ministry of Health

Email: zirura@gmail.com

Tel: +254 722 785 515 / +254 733 527

186

Tanzania

1. AlliyAhmadouMwako

Coordinator

Longido Cultural Tourism Program

Email: touryman2017@yahoo.com/

alliymwako@gmail.com

Tel: +255 787 855 185

2. Aludo J. Mwansinga

Environmental Health Expert

Longido District Council

Email: aludo3jacob@gmail.com

Tel: +255 682 131 159 / +255 764 011

691

3. Ambakisye M. Kuyokwa

Resident Field Epidemiologist

MOHCDGEC

Email: ambakisyekuyokwa@ymail.com

Tel: +255 757 487 278

4. Anna Lucas

Environmental Health Officer

Namanga Border Post

Email:annakusima@gmail.com

Tel: +255 756 901 014

5. Dr BenezethLutege Malinda

Directorate of Veterinary Services Ministry of Livestock and Fisheries

Email: benlutege@gmail.com

Tel: +255 768 473 694

6. Charles Ole Ngereza

Kisuaheli Correspondent Deutsche Welle

Email: Ngereza@gmail.com

Tel: +255 754 494 457/ +255 719 362

501

7. Charles T Mwaipopo

Environmental Health Officer

Ministry of Health

Email: charlesmwaipopo20@gmail.com

Tel: +255 756 901 014

8. Catherine Sosthenes Sungura

Government Communication Officer

MOHCDGEC

Email: cathysungura@yahoo.com

Tel: +255 754 827 163

9. Dr DeodatusKakoko

Senior Lecturer

Muhimbili University – School of Public

Health and Social Sciences

Email: deodatuskakoko@gmail.com

Tel: +255 716 538 030

10. Edward A. Komba

Ministry of East African Community

Affairs

Email: kombsed@yahoo.com

Tel: +255 757 144 444



11. Eldin David Kemibala 19. Isaya T. Nangay **Customs Expert Environmental Health Officer** Tanzania Revenue Authority Regional IDSR FP Email: eldin.kemibala@tra.go.tz Tel: +255 784 361 518 Tel: +255 764 686 252 20. Juma Mohamed Juma **12**. IHR Focal Person Emanuel SenyaeliSwai **Department of Veterinary Services** Ministry of Health Ministry of Livestock and Fisheries Email: binmohammed79@gmail.com Tel: +255 777 477 616 Email: esswai@gmail.com Tel: +255 754 816 967 21. Dr Justice E. Munisi 13. **Emmanuel Seth Mwaifunga** District Medical Officer Registered Nurse, Case Management Tel: +255 789 873 280 **Bochi Hospital Limited** 22. Kaini Martin Kamwela Email: emwaifunga@yahoo.com Veterinary Epidemiologist Tel: +255 685 216 727 Ministry of Livestock and Fisheries 14. Dr Ernatus Martin Mkupasi Email: kkamwela@yahoo.co.uk Sokoine University of Agriculture Tel: +255 766 681 305 Email: emkupasi@yahoo.com 23. Dr Mary ArchsonMakata Tel: +255 754 763 929 MOHCDGEC 15. ErnestaAbnelMwambinga Email:marymakata2@gmail.com Police Officer/ Lawyer Tel: +255 713 253 939 Tanzania Police Force 24. Medard John Tarimo Email:mwambingae@yahoo.com Veterinary Expert Tel: +255 787 721 072 Email: tarimomedard@gmail.com Tel: +255 754 572 919 16. Gabriel N. Mdachi Port Health Officer 25. Mohamed Khamis Ali Ministry of Health **Environmental Health** Email: gnmdachi@yahoo.com Ministry of Health Tel: +255 754 372 974 Email: Zenjbrain@gmail.com **17**. George Cosmas Kauki Tel: +255 656 642 844 Medical Doctor, Epidemiologist 26. Nguvila Toba Ministry of Health, Community Administrative Secretary Development, Gender, Elderly and Email: nguvila.toba@yahoo.com Children Tel: +255 755 097 181 Email: cgkauky@yahoo.com 27. Paul NangiSanka Tel: +255 764 627 034/ +255 767 026 **Laboratory Scientists** Tanzania Veterinary Laboratory Agency 18. **Hussein Mohamed** Email: pnsanka@yahoo.co.uk Tel: +255 754 373 974 Muhimbili University - School of Public 28. Paul Polycarp Shirima **Health and Social Sciences** Parish Priest Email: hmohamedsj@gmail.com Namanga Parish Tel: +255 714 217 172 Email: raiacitzen@gmail.com



Tel: +255 620 568 668

29. RemidiusKakulu

Environmental Health and Field

Epidemiologist MOHCDGEC

Email: kakukuluremidius@gmail.com

Tel: +255 767 285 692

30. Rose J. Maro

Clinical Officer

Namanga Dispensary

Email: rosemarokafui@gmail.com

Tel: +255 712 612 062

31. Rowenya Hamza Mushi

Senior Veterinary Officer

Tanzania Veterinary Laboratory Agency

Email: rowenya2000@yahoo.com

Tel: +255 272 545 402/ +255 713 663

483

32. Dr SafanKagoma

District Veterinary Officer

Longido District

Email: kysafan2014@gmail.com

Tel: +255 752 767 677

33. Dr Vida MakundiMmbaga

Epidemiologist

Ministry of Health, Community Development, Gender, Elderly and

Children

Email: makundiv@yahoo.com

Tel: +255 754 760 732

34. Dr Witness Mchwampaka

> Arusha Medical Epidemiologist Email: mywitness20@yahoo.com

Tel: +255 754 870 319

EAC Secretariat

1. DamascentKabanda

Senior Trade Advisor

EAC Trade

Email: Dkabanda@eachq.org

2. Florian Mutabazi

Communications Officer

EAC Corporate Communications

Email: FMutabazi@eachg.org

Tel: +255 785 288 428

3. James W. Kivuva

> Meteorology Expert **EAC Infrastructure**

Email: jkivuva@eachq.org

Tel: +255 766 341 462

4. Dr Rogers Ayiko

Principal Health System and Policy

Officer **EAC** Health

Email: RAyiko@eachq.org

5. Simon Kiarie

EAC Tourism

ECSA

1. Dr Willy Were

Medical Epidemiologist

ECSA-HC

Email: werew@ecsa.or.tz

Tel: +255 787 548 393

International Organisations

1. Dr FasinaFolorunso

ECTAD Country Team Leader

Food and Agriculture Organization of the

United Nations

Email: fasinafo@gmail.com / folorunso.fasina@fao.org Tel: +255 686 132 852

Justin Williams

2. **Senior Communication Specialist**

Center for Disease Control and

Prevention

Email: jwilliams9@cdc.gov

Tel: +254 722 200 189

3. Dr KlaasDietze

Research Assistant

German Federal Research Institute for

Animal Health

Email: Klaas.Dietze@fli.de

4. Lisa Reigl

Public Health Expert



Bernhard-Nocht-Institute for Tropical World Health Organization

Medicine Email: njengeh@who.int

Tel: +255 767 274 952/ +254 726 977 Email: reigl@bnitm.de

738

Tel: +255 710 729 297

4. 5. MerawiAragawTegegne Dr Mpairwe Allan Risk Management & Preparedness

Medical Epidemiologist

African CDC WHO AFRO

Email: merawia@africa-union.org Email: mpairwea@who.int Tel: +256 772 510 026 Tel: +251 912 611 294

6. Dr Thomas Dulu GIZ

Programme Officer Global Framework Dr Irene Lukassowitz 1. Transboundary Animal Diseases **Project Manager**

World Organization for Animal Health Support to Pandemic Preparedness in

Email: t.dulu@oie.int the EAC Region

Tel: +254 721 276 508/ +254 202 713 461 Email: irene.lukassowitz@giz.de

Tel: +255 757 288 562 **GIZ Consultants** 2. Kenneth Byoona

1. Christian Janke Regional Risk and Crisis Communication

SOP Consultant Advisor

GIZ/EPOS Support to Pandemic Preparedness in

Email:c-janke@web.de the EAC Region Tel: +49 171 263 8954 Email: Kenneth.byoona@giz.de

2. Suzanne Kerba Tel: +255 769 137 859

> Risk and Crisis Communication 3. Timothy Wesonga Consultant Preparedness and One Health Advisor

> Support to Pandemic Preparedness in PanPrep

Email:suzannekerba@gmail.com the EAC Region/ EPOS Health

Tel: +33 630 879 381 Management

Email: Timothy.Wesonga@epos.de

WHO Tel: +254 757 983 804

1. Allan Bell

Specialist Consultant Support personnel GIZ

> Preparedness & International Health 1. Hannah Oyss

Regulations Intern World Health Organization Support to Pandemic Preparedness in the EAC

Email: bellal@who.int Region

Dr Grace Elizabeth Bai Saguti Email: Hannah.oyss@giz.de Tel: +255 753 901 141 **Medical Doctor**

World Health Organization 2. NeemaChande

Email: sagutig@who.int Admin & Finance EPOS

Tel: +255 754 287 875 Support to Pandemic Preparedness in the EAC

Hilary KagumeNjenge Region

Simulation Project Coordinator Email: Neema.Chande@epos.de

2.

3.



5.

3. Upendo Maeda

Admin & Finance

Support to Pandemic Preparedness in the EAC

Region

Email: <u>Upendo.maeda@giz.de</u>

Tel: +255 763 580 340

Photographer/Videographer

1. Amos Ochieng

Videographer

Mediaforce Communications Limited

Email: amos@mfc.ke
Tel: +254 729 355 550
www.pixelskenya.com

2. Cyrus Kithuva

Admin Videography

Mediaforce Communications Limited Email: cyruskithuva2012@gmail.com

Tel: +254 713 840 154

3. Daniel Muniu Lucy

Videographer

Mediaforce Communications Limited Email: Daniel.muniu@gmail.com

Tel: +254 712 351 117

4. Margaret MwihakiWambui

Photographer

Light in Captivity

Email: <u>mwihakimeg20@yahoo.com</u>

Tel: +254 728 916 510 Stephen Kariuki Kamau

Photographer Light in Captivity

Email: stephen@lightincaptivity.com

Tel: +254 722 890 655

Website: http://lightincaptivity.com/blog/

Facebook:

https://www.facebook.com/lightincaptivity/

Instagram:

https://www.instagram.com/lightincaptivity/



Annex G: TTX parts; Early Warning, Response; Animal Cases and Human Cases and Drill, Group work report guide



GROUP REPORT GUIDE FOR REPORTING TABLE TOP SIMULATION 4 - 5 September, 2018 MOUNT MERU HOTEL, ARUSHA

- Capture the group inputs to the provided scenarios in the following grouping:
 - Strengths
 - Weaknesses or Gaps
 - Possible Solutions or Recommendations
 - Best Practices
 - Lesson Learnt

- . N.B: capture the inputs in the following pillars for:
- Preparedness
- Early Warning
- Notification
- Response
- Mode of presentation:
 - Typed word document of short sentences to input into the exercise report.
 - Power Point Presentation for Plenary on Wednesday, 5 September 2018 8:00 am













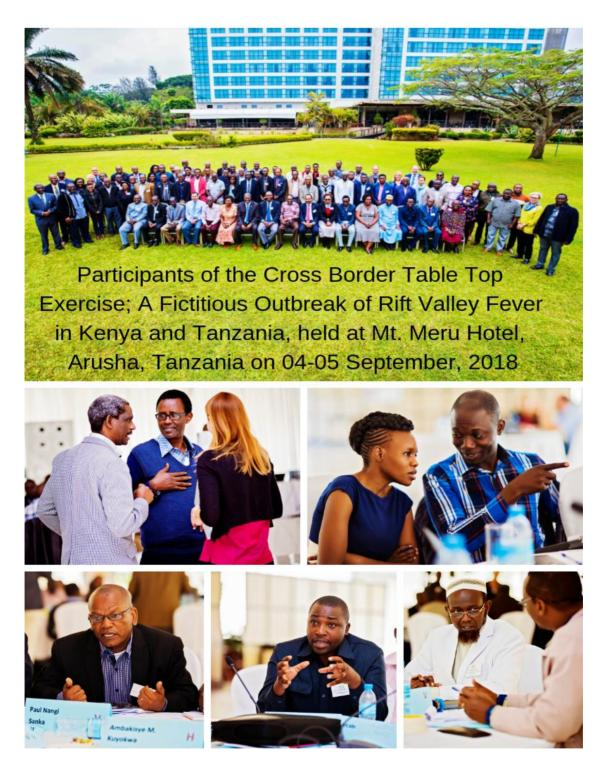








Annex H: TTX pictures, video snippets link

































Annex I: Participant certificate template



Certificate of Attendance

Is hereby awarded to

In recognition of his/her successful participation in and valuable contribution to a

Cross-border Table Top Exercise on an outbreak of Rift Valley Fever

04 - 05 September, 2018 Mt Meru Hotel, Arusha, Tanzania

Hon. Christophe Bazivamo Deputy Secretary General Productive and Social Sectors EAC Secretariat

























Annex J: Participant feedback form and evaluation

Participant Feedback Form for Cross Border Table Top Exercise and Results

Name (optional):	Exercise Date: 4-5 September, 2018
Organization/Institution:	Role in Exercise: Player/Facilitator
Country and Level:	Evaluator/Observer

Please provide your evaluation of the exercise in which you just participated.

Your feedback is essential for the improvement of future exercises.

On a scale of 1 to 5, where 1 means you do not agree at all with the statement and 5 means you strongly agree with the statement, please evaluate the exercise based on the following questions:

Statement	Do not agree		\rightarrow		Strongly agree	Average(sc ore out of 5)
1. The exercise was well structured and organized.	1	2	3	4	5	4.38
2. The scenario was realistic.	1	2	3	4	5	4.51
3. The briefing before the exercise was useful and prepared me for the exercise.	1	2	3	4	5	4.15
4. The exercise allowed us to test our response plans and systems.	1	2	3	4	5	4.17
5. The exercise allowed me to practice and exercise my role in the public health emergency response coordination mechanisms at my level.	1	2	3	4	5	4.25
6. The exercise improved my understanding of my role and function during an emergency response.	1	2	3	4	5	4.52
7. The exercise improved my understanding of the Rift Valley Fever contingency plan.	1	2	3	4	5	4.29
8. The exercise improved my understanding of the East Africa Community Regional contingency plan for Pandemic Preparedness and related SOPs.	1	2	3	4	5	4.08
9. The exercise helped me to identify some of my strengths as well as some of the gaps in my understanding of response systems, plans and procedures.	1	2	3	4	5	4.58
10. At the end of the exercise, I think my institution/unit better prepared for a Public Health Emergency at my level.	1	2	3	4	5	4.15



Averag	e score fo	or entire TTX		4.3
	Please	share any recommendation(s) you have to imp	prove similar exercises in the future.	
	How w	ould you like to receive communications from	us in the future?	
	1.	Email		
	2.	Soft copy through Letter/Post		
	3.	Website		
	4.	Social media (Google Groups/Facebook grou	ps/Twitter feeds)	
	If you v	vould like material by email please write your	email address here:	
	Tha	nk you!		



Participant feedback report

Deta	ailed recommendations from participants on how to improve similar exercises in the future		
1	At the future we would like to be given the option of accommodation. Accommodation should be		
	optional.		
2	Documents for discussion in groups could be distributed prior to the meeting so that participants		
	are informed well and get more time to discuss.		
3	Time should be increased to at least 3 days		
	More community participation		
4	Try to use only one chair in the session. There was a lot of repetition from the chair trying to repeat		
	what the facilitator had already given which wasted a lot of time		
5	Better coordination. I only knew about the exercise a week before.		
6	Invitation in good time		
	Send materials and documents earlier enough to enhance interactions		
7	Be more paused.		
	More is not necessarily better.		
	Less material and more time to discuss, document and integrate the plans and sop's.		
8	More time needed		
9	Time was limited and organize in the future at least 3 days		
10	Need more time for activity		
11	The observer group should be briefed about the exercise beforehand		
12	More days allocated to the exercise		
13	Ensure that there are enough handouts for each of the participants		
14	Frequent trainings on disease preparedness		
15	Time frame should be adjusted a little bit to make the exercise a lot more clear and close to a real situation		
16	TTX could have taken three days to avoid the rush and to have a common understanding		
17	Good work		
18	Time duration to be added		
19	Key issues could be identified/stressed and highlighted (we discussed many things)		
20	Time duration was not enough hence compressing the programme. In future duration should be		
	increased		
21	More time/days to be allocated for the exercise. Needed one week		
22	More hands on needed		
23	Allocate more time for the exercise		
	Ensure all plans and SOP's to be tested are available and shared ahead of the meeting		
24	Arrange practical sessions		
25	Shall be organized like the real role play. Participants should act at the front table to show their		
	capacity and understanding		



26	The exercise was so helpful and useful			
	Have improved my understanding in a such way that I am able to educate others in case of			
	preparedness in responding for outbreaks			
27	RVF is associated with weather. I suggest the involvement of meteorological agency in the exercise			
	to recognize their importance for early warning for preparedness and response			
28	Need to appoint table leaders better			
29	More instruction should be given to the participants before the risk communications drill			
30	Time			
	Clarity of engagement in the exercise			
31	The SOP's and contingency plans should be shared in advance so that participants get time to review			
	and familiarize to them before the exercise			
32	My recommendation to include any exercise and practice in order to build capacity on emergency			
	preparedness teams in exercise			
33	To increase days so that each exercises will be discussed in more detail			
34	Proceed with that way (it was nice)			
35	In order to improve they use more than one language for presentation (translation)			
33	In best practice material of the workshop disseminate early and quickly			
26				
36	More sensitization and familiarization of the contingency plan and standard operating procedures			
	before doing full scale simulation exercise in order to understand the roles and responsibilities of			
27	each stakeholder to sustain contingency and avoid confusion.			
37	My recommendation comes to establishment of committee that are real active to receive			
38	information and work actively. Share the documents should be tested in advance			
39	Summary of the contingency plan and sops to be presented clearly before the exercise			
	Adaguata briafing yery necessary especially for participants who have not gone through the			
	Adequate briefing very necessary especially for participants who have not gone through the documents			
40				
40	I suggest the exercise should not involve many group exercises for a very short time to work on and			
41	This table top exercise was well structured and organised. I hope the field exercise will be the			
41	same.			
	Thank you.			
42	For the future you have to widen more of the scope by inviting more stakeholders such as ward			
74	councilors, district commissioners, traders at local level and more representatives from the			
	community.			
43	I see to it that the same exercise should be done once again to for more involvement			
44	Good work and scenario			
177	Keep it up			
45	I strongly commend the organizer and the brains behind the whole exercise. In future meetings			
43				
	kindly include key people in the monetary department in county governments for ease of disbursement of funds especially contingency fund on time when needed.			
	Thanks so much			
	Halika ao Hach			



46	In the next field exercise, let the team natural and practical - i.e. the Tanzania group should		
	communicate in the language common in the country ie Swahili		
47	This TTX was a preparedness activity during alert of RVF which will help us in response when RVF is		
	declared positive in the country.		
48	The EAC should invite more members to participate		
	The time was very limited and must be increased at least 5 days to ensure exercise smoothness		
49	Participants (especially Sub National) were diverse in terms of knowledge and expertise - making		
	them difficult to grasp the concept of TTX		
	Disease knowledge seems to be less understood among participants - hence they could not		
	understand the impact of the disease and the importance of the exercise		
	Time was too short and materials heavily packed - leaving many of the scenario undiscussed		
	Venue and audio visual was excellent		
50	The exercise was well prepared		
	In future I think the time for the exercise should be increased		
51	Simplify the contingency plans		
	Graphic representation of messages from experts		
	Debrief for participants and assessors		
52	The exercise was perfectly done, well organized, coordinated, and timely, practical		
	I pray that we have similar TTX Activities at country level at least annually		
	EAC please legislate enforcing states to fund surveillance and response activities with view as		
	epidemic preparedness and response		

Annex K – Simulation material

Inject 1 – Part 1	Early Warning
VIA	Email/Handouts
FROM	Facilitators
Responsible	Participants
то	All
COPY (info)	All
SUBJECT	Data for early warning analysis
Inject time	End June 2018
Timing	11.00 – 12.30

1A/A-Timing 11:00

THIS IS AN EXERCISE MESSAGE



FOR IMMEDIATE RELEASE

June 2018

Officials from Kenya and Tanzania Issue Health Alert

As Region Faces an Increased Risk of Disease Outbreaks

NAMANGA, Kajiado – Government leaders from Tanzania and Kenya have issued an alert to warn citizens of an increased risk of human and animal diseases brought on by extensive rain and flooding throughout Southern Kenya and Northern Tanzania. The alert was announced at a joint meeting of high-level officials in Namanga.

The meeting was jointly held by the County Commissioner – Kajiado and the Regional Commissioner – Arusha.

The alert instructs health workers and veterinary officers to monitor and report infection rates of malaria, brucellosis, cholera, and other diarrheal diseases. All citizens are advised to wear protective clothing, use bed nets, and to boil water used for drinking.

"The high volume of rain in the area has increased breeding grounds for mosquitoes and impacted the quality of drinking water," said regional officials. "Therefore, it's likely that our region will see an increase in the number of cases of human and animal diseases associated with biting insects and unsanitary water."

Regional officials also passed on warnings issued by WHO and FAO in relation to possible Rift Valley Fever in the area.

Ministries of Health are monitoring the situation and will provide additional information at a press conference.

Press Contacts:

Contact:

- 1. Ms. Molly IreriMushina: Kajiado Press Attache' <u>mushina.im@kajiado.ke</u>
- 2. Mr. Boniface Nkya: Public Communications Officer Longido District nkyabon2018@longdist.tz

SIMULATION SIMULATIONSIMULATION

1A/B Timing 11:00

THIS IS AN EXERCISE MESSAGE



Bridge in Longido Collapses After Heavy Rainfall and Flooding

LONGIDO, Kajiado – Heavy rains and flooding have washed away a bridge in Longido Town, which links regional traffic and trade across Southern Kenya and Northern Tanzania. There was no one on the bridge at the time of the collapse, and no one was injured.

Transportation engineers and officers at the scene said the foundations of the bridge were damaged by erosion. Early investigations suggest that footings gave way as fragile soil was swept away during a heavy downpour.

The bridge was built in 2006 and serves approximately 1,800 vehicles and 4,000 people daily.

"The past three months of heavy rainfall and flooding have caused the ground under roads and bridges to become unstable," said a representative of the transport ministry, who spoke on the condition of anonymity. "It's a disaster."

Information about the bridge collapse was first reported on social media, and has since been confirmed by national and regional authorities.

After a devastating drought in early 2018, three months of heavy rainfall have wreaked havoc on Southern Kenya and Northern Tanzania. Many villages remain flooded, and major roads have been washed away. Health facilities in Longido Town remain inaccessible by road.

SIMULATION SIMULATIONSIMULATION

1A/C Timing 11:00

THIS IS AN EXERCISE MESSAGE



The Savannah Bugle

INVESTIGATIVE JOURNALISM AT ITS BEST

Flood-hit Tanzania launches campaign to fight malaria

June

Tanzania has launched a campaign to destroy mosquito breeding sites around towns in the wake of heavy rains that have lashed the north of the country since May.

The Health Minister said the operation will help combat the spread of deadly malaria in Longido district.

The floods have killed 3 people in the Namanga area since May, according to the civil protection agency.

The operation is a joint exercise with Kenya, which pledged support for a malaria control programme across the border region.

To fight malaria, the country and its partners have so far focused on the free distribution of treated bed nets, which aid organisations say are largely responsible for a large drop in cases over the past 20 years.

SIMULATION SIMULATIONSIMULATION

1B/A Timing: 11.15

THIS IS AN EXERCISE MESSAGE

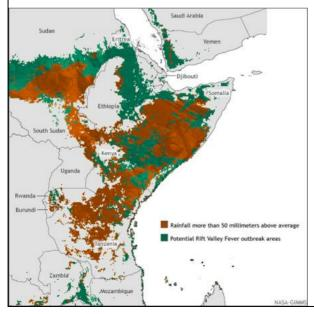


Summary: The risk of El Niño-driven RVF outbreaks is high in East Africa. Intensified efforts within the next 30 days are needed to mitigate the threat. Countries at risk likely require additional assistance with animal vaccination and mosquito control, key measures to minimize RVF activity.

El Niño status and possible global health impacts.

The US National Oceanic and Atmospheric Administration (NOAA) El Niño advisory predicts the current El Niño could rank among the top 3 strongest El Niño episodes since 1950. Predicted rainfall anomalies measured through March 2018 are broadly consistent with previous El Niño patterns.

Rainfall anomalies are departures from the long-term, region-specific average [1]. Previous El Niño events have caused health impacts, including increased transmission of infectious diseases. The USG, WHO and others are assisting countries in preparing for health impacts, but additional assistance likely is needed to minimize RVF impacts in East Africa.



RVF significance.

RVF, a mosquito-borne viral disease that causes mortality and morbidity in humans and economically-important domestic animals, often follows El Niño-driven rain in East Africa. Flooding of mosquito habitats initiates outbreaks in animals; humans are infected by mosquito bite or exposure to animal meat, milk, or blood. Major East Africa outbreaks coincided with strong El Niño

events in 1997-8 and 2006-7.

The current potential for RVF outbreaks is of importance as it has regional health and economic impacts. The 2006-7 outbreaks in Kenya, Somalia, Tanzania, Sudan, and Madagascar are estimated to have caused > 200,000 human infections with > 500 deaths, and cost Kenya alone \$32 million from livestock losses and international export bans.

Forecasting RVF outbreaks.

NASA, USDA, and DoD developed a RVF outbreak forecasting model that uses satellitederived data, drawing on the tight coupling between RVF activity and El Niño-driven flooding. USG alerts based on the model during the 2006-2007 El Niño enabled East Africa countries to enhance surveillance, communicate risk, and begin other preparations 2-4 months before human infections. Recently areas at risk for RVF activity were identified because of substantially elevated rainfall in Sudan, South Sudan, Ethiopia, Somalia, Kenya, and Tanzania.

This Notification is an effort by an interagency working group that integrates Federal expertise to synthesize risk information and response options for biological threats. The Notification is provided to USG operational bio surveillance centres for analysis and dissemination.

Recommendations for RVF preparation.

USG agencies are assisting countries at risk for RVF with El Niño forecasts (from the NOAA Climate Prediction Centre) and widely-agreed preparedness measures, such as animal and human surveillance and health education. Early initiation of such activities may accelerate RVF detection and control, as RVF forecasting enabled in 2006. Additionally, the early warning of RVF activity provides an opportunity to mitigate significantly or even prevent RVF activity.

Two key components of this approach must be initiated soon to achieve this goal, and likely require external assistance:

- 1. Animal vaccination: WHO advises that a sustained animal vaccination program can prevent animal RVF outbreaks, which precede human outbreaks. WHO warns that vaccination must precede RVF activity, since vaccinators may inadvertently spread the virus among animals. Because of cost and logistics, countries in the region likely require external assistance to implement pre-outbreak vaccination.
- 2. Vector control: WHO also recommends larvicide measures at mosquito breeding sites (which are predicted in the RVF Monitor) as an effective form of vector control, if applied before breeding sites become widespread with flooding. In an after-action assessment of the 2006-2007 RVF outbreaks, a team with representatives of CDC, USDA, DoD, NASA, WHO, FAO, and East Africa countries identified aircraft dissemination of larvicide and adulticide agents as a possible way to prevent RVF outbreaks during high-risk times. However, RVF vector control activities are limited or do not occur across many RVF-endemic areas.

THIS IS AN	I EXERCISE MESSA	AGE	

1B/B Timing: 11:15

THIS IS AN EXERCISE MESSAGE



EMPRES WATCH.

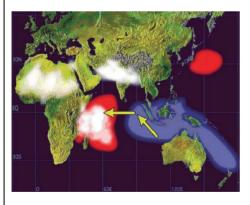
Climate models predict increased risk of precipitations in the Horn of Africa for end of 2018 September 2018

CLIMATIC FORECASTING OF DISEASE

The disease ecology of RVF in East Africa has been extensively studied. Following a period of persistent, heavy rainfall, the breeding habitats of Aedes floodwater species, such as the temporary ground pools known as dambos in Kenya, become flooded and promote the hatching of mosquito eggs. Eggs lain by RVF infected females harbour the virus and produce adult mosquitoes capable of infecting vertebrate hosts and propagating

disease outbreak.

Climate models predict increased risk of precipitations in the Horn of Africa for end of 2018 FAO and WHO warn countries in Africa and the Arabian Peninsula that Rift Valley Fever may strike again at the end of 2018.



RECENT WARNING MESSAGE

NOAA National Environmental Satellite

SST anomaly in degrees Celsius in April of 2018, prior to the typical period in which a positive IOD occurs. SST anomaly for the week of October 4, 2017 in degrees Celsius for the eastern hemisphere during the positive IOD event, which resulted in increased rainfall in areas of East Africa and subsequent RVF activity in Kenya, Somalia, Tanzania,

and likely Madagascar.

Data and Information Service (NESDIS)

http://www.osdpd.noaa.gov/PSB/EPS/SST/climo.html

SST anomalies are suggestive of a positive IOD, which might result in increased precipitation in East Africa and outbreaks of diseases transmitted by arthropods, such as RVF.

WHO AND FAO RECOMMENDATIONS

WHO and FAO encourage countries at risk to prepare themselves in cases of an epidemic. WHO and FAO encourage authorities to:

- Develop a joint comprehensive health education programme with objective to inform the public but also target at-risk professions (farmers, veterinarians, slaughter house personnel) Public health messages for risk reduction should focus on:
 - reducing the risk of animal-to-human transmission as a result of unsafe animal husbandry and slaughtering practices. Gloves and other appropriate protective clothing should be worn, and care taken when handling sick animals or their tissues or when slaughtering animals
 - reducing the risk of animal-to-human transmission arising from the unsafe consumption of fresh blood, raw milk or animal tissue. In the epizootic regions, all animal products (blood, meat and milk) should be thoroughly cooked before eating
 - the importance of personal and community protection against mosquito bites through the use of impregnated mosquito nets, personal insect repellent if available, by wearing light coloured clothing (long-sleeved shirts and trousers) and by avoiding outdoor activity at peak biting times of the vector species
- Implement Standard precautions in health care settings. A WHO Aide—memoire on Standard Precautions in health care is available at:

http://www.who.int/csr/resources/publications/standardprecautions/en/index.html

- Heighten animal and human RVF surveillance and diagnostic
- Strengthen Human and Animal health collaboration.
- Public health and veterinary services should intensify their collaboration during surveillance and prevention activities
- Implement appropriate vector control program based on entomological surveys

SPECIFIC FAO RECOMMENDATIONS

• The FAO encourages countries at risk to implement and increase surveillance strategies, including the use of sentinel herds and vector monitoring. In countries that have experienced RVF outbreaks in the recent past, the level of immunity of the herd and Tanzania. The following autumn, a RVF outbreak in White Nile, Sudan was associated with a positive IOD and La Niña phenomenon, resulting in 698 human cases and 222 deaths according to WHO reports. A similar IOD is forecasted for late 2018, which may result in above average rainfall in some East African states during the rainy season.

75

1B/C Timing 11:15

THIS IS AN EXERCISE MESSAGE



SAFARI TIMES

TRACKING TOURISM THROUGHOUT EAST AFRICA

Huge Wildebeest Migrations Spark an Increase

In Tourism Bookings to Kenya and Tanzania

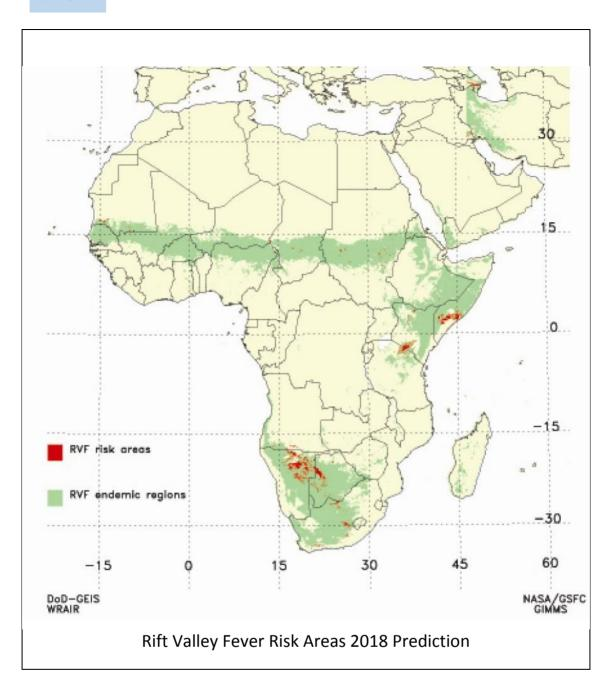
By Lionel Utalii

Staff Writer

NAIROBI, Kenya – Herds of wildebeest are on the move in East Africa, and hordes of tourists are right behind them, according to travel professionals meeting at the 2018 Hospitality Conference this week in Nairobi. Tour operators are reporting strong numbers, and hotels in some areas are experiencing unprecedented occupancy rates.

"We have never seen such a high demand for our safari tours," said Blessing Kerbazi, a tour operator from Ngorogoro. "I will be able to retire early if visitors keep coming at this rate to see the wildebeest."

Officials at the Namanga border crossing report an increase in the number of tourists traveling between Kenya and Tanzania. "In spite of the rainy weather, the wildebeest migration has driven a stampede of tourists to the area," said one border guard.



Facilitator Based on this information, Questions 1. Are these recommendations easy to read and understand? 2. How would you like to see this kind of information presented to you? 3. How appropriate are these recommendations from these international bodies and local bodies? 4. Are the early warning systems suitable for your needs? 5. How would you implement these recommendations if they are appropriate as practical activities at a local level? 6. When and how would the East Africa Community mechanisms be activated? 7. What is the role of international bodies, particularly the East Africa Community at this point? 8. What plans, or planning structures would be activated by the East Africa Community with this information? **Comments** · This is early warning

Inject 2 Part 1	Early Cases
VIA	Email/Handouts
FROM	
Responsible	
то	All
COPY (info)	All
SUBJECT	Cases in Animals
Inject time	August 2018

		2A/A
	Memo	
		4 th July, 2018
From:	Ministry of Agriculture, Kajiado Sub Office, Kenya	
То:	Ministry of Agriculture, National	
Subject:	Deaths of livestock, Kajiado region	

Please be informed that we have been notified by the local veterinary services that 12 separate incidents of animals dying have been reported by farmers in the region.

A preliminary investigation has been undertaken by the local agriculture team with veterinary support. Of the 12 reported incidents, 5 were investigated and investigations into the other 7 are on-going. In each of the cases investigated a series of common symptoms was observed. This included:

- Spontaneous abortions. Pregnant animals aborted at various stages of pregnancy.
- Newborn lambs and kids were highly susceptible, presenting with pyrexia and anorexia shortly followed by death
- Signs in older lambs, kids, calves and adult animals included fever, weakness, bloody diarrhoea, abdominal pain, photosensitivity, anorexia, excessive salivation and decreased milk production. A few adult animals were also found to have died.

Following the investigation, the following actions have been undertaken:

- At the scene autopsies revealed:
 - o newborn lambs presented with hepatic necrosis of the liver
 - Other organs affected include the gall bladder (haemorrhage and oedema), gastrointestinal tract haemorrhage, lymph node haemorrhage, cutaneous haemorrhage and haemothorax.

Rapid tests have so far been inconclusive:

• Specimens have been taken for further laboratory analysis.

2A/B



THE LIGHTHOUSE

SHINING BRIGHTLY ON THE NEWS OF THE DAY

Ministry of Agriculture Sends Teams to Investigate

After Reports of Mysterious Animal Deaths in Rural Areas

By LeshanNalangu

Staff Writer

NAMANGA, Kajiado— **10**th **July 2018** – Farmers in the region have expressed concern about recent deaths of animals in the region. It appears that the animals, particularly those kept by nomadic herdsman have been losing weight and that they have suffered an unusually high level of still births and abortion. The Ministry of Agriculture has confirmed that it is investigating and that local veterinary officers have taken specimens from affected animals. The Ministry of Agriculture stated to reported today that the number of affected animals is low and that they are investigating 12 cases, with each case involving between 25 and 30 individual animals.

Many of the animals affected are sheep, goats and cattle that have been kept in pastoral herds adjacent to the national game reserve in **Sarangati.**

Information shared on social media is conflicting with official statements issued by the Ministry of Agriculture. Some Twitter users accused the ministry of deliberately understating the number of dead animals. "There are hundreds of dead goats in my area. The ministry cannot be trusted to provide accurate numbers," said one.

One Facebook user posted a photo of what appeared to be a herd of dead lambs and sickly sheep although other people posting to the site stated that the photo was old stock footage from a recent drought.

Representatives from the Ministry of Agriculture urge people to stay calm until veterinary specialists report findings from their investigation.

2A/C



Mountain Radio

THE 24-HOUR VOICE OF THE PEOPLE

11thJuly, 2018

Broadcast script:

The calves of more than 20 pedigree cattle were found dead today at the ranch of **Mueshimiwa Ole Nkaiseri**in **Kajiado region**. Foul play is not suspected.

According to reports, ranch employees have been dealing with sick cattle for the past few weeks and have been dealing with frequent abortions and dying calves. All of the animals are known to be highly prized breeding stock.

In an interview, an employee said that some of the cows had not been eating well, and a few were exhibiting signs of illness. Many had been losing weight. A veterinary team from the Ministry of Agriculture is currently on site investigating the incident and have taken specimens from the affected cattle

Veterinary health officers in **Kajiado region** are becoming increasingly concerned as they have now received reports of frequent similar cases involving pastoral communities in the area. There are now suspected to be more than 50 separate cases in the area.

While veterinary officials are yet to confirm the cause of the illness through laboratory testing, many are privately stating that they are concerned that the disease demonstrates the common hallmarks of Rift Valley Fever. The last outbreak of Rift Valley Fever was in 2008 and this led to severe economic hardship for farmers across the region.


Rift Valley Fever can also be contracted by people, particularly those living in close proximity to infected animals or working in the meat industry.

RVF-2

Simulation – Simulation – Simulation

Expected Actions	 Questions to participants and facilitator probes: Based on this information what should be done at your level and which precautionary measures should the different sectors take?
Comments	•

2B/A



Channel One

TV NEWS YOU CAN COUNT ON

4thAugust, 2018

Broadcast script:

Planning is underway for this year's holiday festivities.

Seasonal livestock markets throughout Tanzania and Kenya are anticipating heavy holiday demand for lambs, goats, and cattle.

Livestock traders in Kajiado, Ilbisil, Isinya, Kitengela, Nairobi, Longido, OldonyoSambu and Arusha are anticipating a good year but have privately stated that they may have a hard time meeting the demand for animals as livestock production is down on past years. Many of the local farmers are reporting lower numbers of live births and there is a lot of concern about the availability of livestock.

One local farmer stated that rumours of animals being bewitched as there had been a number of still births. This had prompted him to move some of his herd out of the area.

Another farmer stated that he thought it might be a serious disease going around locally. Some of his adult animals were showing signs of illness and there had been a number of spontaneous abortions.

"I was able to get my cousins truck and take the cattle out of Kajiado to Longido, Tanzania. I'm worried that if they stay here, they will get sick as well. We are worried that the Ministry of Agriculture may impose movement bans on us or start a culling programme and that our cattle will die. Without my cattle, I have nothing for my sons." He stated

Another pastoralist also stated, "We have seen a big increase in patrols by the border force along the border with Tanzania. Something is happening."

In Tanzania, local pastoralists are opposed to livestock coming across.

"The security forces need to do something", said one Tanzanian pastoralist. "People are bringing animals across the border at an alarming rate and they are infected with who

RVF-2

knows what. We have already heard that these animals may have Brucellosis, TB or even Rift Valley Fever. The authorities need to put a stop to this at once or we will all have infected animals."

Another pastoralist who did not want to be interviewed on camera stated, "The authorities are doing nothing. If they don't stop the movement of these animals, then we will". He hinted that local groups may use force to prevent movement.

During these festivities the meat trade is very busy, and families often slaughter their own livestock to provide for family and guests. Health officials are reminding people to slaughter animals hygienically and to ensure that food is properly prepared. In the past outbreaks of Listeriosis and Salmonella have been common due to poor food handling and hygiene.

		2B/B
	Memo4 th August 2018	
From:	Office of Border Security, Tanzania	
То:	East Africa Secretariat	
Cc:	Office of Border Security, Kenya	
Subject:	Unauthorised movement of livestock	

Please be informed that border patrol staff have detected a surge in the movement of live animals from Kenya to Tanzania. Border operations carried out over the past 4 weeks have detected a significant increase in the movement of livestock, particularly cattle along informal trails, or *Panya routes*.

While some of this appears to be livestock smuggling in order to avoid import and export tariffs, many pastoralists have indicated that they are moving their livestock for fear of an outbreak of disease affecting neighbouring herds.

Some of the livestock intercepted has been in poor condition and veterinary offices have been providing support and taking specimens from the affected animals

We have increased border patrols and are attempting to verify that all livestock being moved is correctly documented to prevent the spread of disease. However, we have very limited resources and the border is highly porous.

Border security staff have received several delegations from local farmers on both sides of the border. Tanzanian farmers are concerned that infected animals are being moved and have stated that quarantine and movement restrictions must be imposed. Farmers from Kenya have stated that they have a right to move their livestock but have been victims of intimidation and threats of violence from Tanzanian farmers. This issue has not been helped by inflammatory statements from community leaders on both sides and occasional threats made to border security personnel. In one recent incident 6 men were arrested trying to move 150 head of cattle into Tanzania. When border security approached the men, the men threatened them with violence. During the incident, one of the border staff was injured and on arrest the men were found in possession of illegal firearms.

Border security staff are concerned that if a strategy is not developed to address this issue, a cycle of violence may commence and that trust on both sides will be eroded.

For your attention

2B/C

Social Media Report

By Media Monitoring Group





Angry Farmer@nelsontheshepherd – 6h

Reliable sources say the government is going to start culling sheep, goats, and cattle. Act



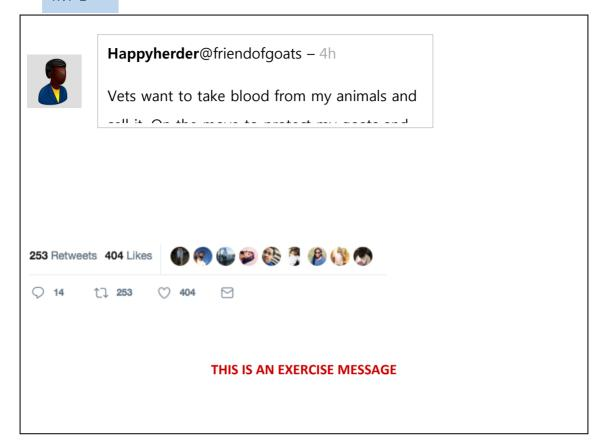


Protect Yourself@hideyourherd – 4h

Vets collecting blood from herd animals.

Ministry of Ag is talking about a culling





٠,	_

Simulation – Simulation – Simulation

Expected Actions	 Questions to participants and facilitator probes: Border security is an important issue, particularly quarantine and the regulation of goods. Given this information what important actions should border security undertake? Border security is often supported by health and agriculture authorities. What role would they play in this type of event? How do authorities on each side of the border communicate issues that affect both countries? What are the formal and informal channels There are rumours already starting. What messages need to be given and to whom? What mechanisms need to be activated or put in place at this time?
	What mechanisms need to be activated or put in place at this time?
Comments	•

	2C/A
	Report to Health Facility
	15 th August, 2018
From:	Kenyan Red Cross, outreach volunteer health.
То:	Community Health Supervisor
Cc:	
Subject:	Possible malaria cases not responding to treatment

A community based volunteer from the Red Cross Integrated Health Program in the area has reported that five livestock traders from the OldonyoSaburu village have presented at the health facility in the MailiKumi with symptoms including unexplained fever and pain.

All five of these people are not responding to standard malaria treatments. However, three of the group have slowly recovered while the other two appear in a serious condition. All stated that they had sudden onset fever, however the two most critical have developed myalgia, confused behaviour and stomach pains.

All five have been treated with artemisinin-based medication and when they failed to respond as predicted all were swapped to a combination therapy. This is also ineffective.

Health care workers at the centre are very concerned and are particularly worried that an artemisinin resistant strain of malaria is spreading within the community.

The Red Cross has also heard rumours of people seeking help from local herbalists and traditional medicine practitioners for similar conditions. It is thought that at least two other people have died in the wider community, but the Red Cross has been unable to verify this.

2C/B

THIS IS AN EXERCISE MESSAGE



August, 2018

Tanzania reports death of livestock following possible Rift Valley Fever outbreak

Tanzania's health ministry has reported a Rift Valley fever outbreak involving the Longido district next to the border with Kenya. This follows a similar outbreak in Kenya and it suspected to be linked with the movement of animals from Kajiado County.

The World Health Organization (WHO) African regional office and the UN Food and Agricultural Organization have both expressed concern.

The outbreaks pose a threat to other countries in the region, especially East Africa, which is experiencing heavy rains, according to the WHO.

In Kenya, two unrelated human cases were confirmed in Kajiado County. Both involve men who had exposure to animals. One patient is a 47-year-old butcher who got sick in early August and died at home the following evening. Health officials collected a post mortem sample and sent it to the reference laboratory in Nairobi.

The second patient is a labourer and herder whose symptoms began on around the first week of August. He was hospitalized and isolated the following day because of suspected viral haemorrhagic fever. Samples were collected during hospitalization and sent to the reference laboratory. The man died two weeks later, and a safe burial was performed, the WHO said.

Another case has been reported in Tanzania, but the WHO said it is awaiting more information about the illness. Two other suspected cases are under investigation, and animal samples have been collected from the farm where one of the patients worked and from the slaughterhouse where the other worked.

The WHO said the affected districts are in the "cattle corridor" that stretches across the border from Tanzania to Kenya.

Kenya's agriculture ministry has also reported several outbreaks in animals over the past months, especially in areas that had experienced flooding after heavy rainfall.

Yesterday, officials in Tanzania reported four more outbreaks in animals affecting Longido district, according to a notification from the World Organization for Animal Health (OIE).

The events began on farms in late August 2018, killing 950 animals, which included sheep, camels, cattle, and goats. Investigators found that the source of the outbreaks were illegal animal

movements, possibly from Kenya as well as contact with infected animals at grazing areas, and vectors.

2C/C

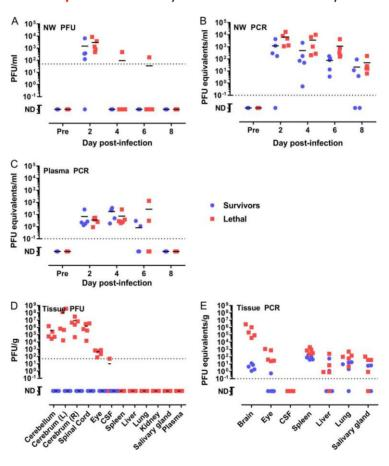


REFERENCE LABORATORYREPORT

URGENT - URGENT - URGENT

Results of Analysis:

• Initial results indicate positive Rift Valley Fever in ruminants in Kenya



Expected Actions	Questions to participants and facilitator probes:
Actions	 What actions need to be taken at this time and by whom? Who is the lead agency at this point? Will the lead agency change at any time and how is this done? What plans, and SOP's are being used at this point? Are there any legislative implications (national legal instruments)? What is the role of health with relation to the unknown illness reported by the Red Cross? Human and animal cases are escalating. How is the current situation being managed from a One Health perspective? What communications need to be broadcast, how, and to whom? Are there different approaches depending on different demographics (town dwellers vs rural dwellers)
Comments	 Cross-sector engagement should now be underway Investigation and assessment teams should now be in place.

2D/A



Email:

From: WHO Resident Representatives for Tanzania and Kenya

To: Ministry of Health,
Tanzania and Ministry of Health Kenya

Cc: WHO Global Outbreak and Response Network, FAO, OIE and Partners

Subject: Availability of specialist staff for outbreak investigation

Noting the recent Rift Valley Fever outbreak reported in Tanzania and Kenya, the WHO as part of the One Health initiative is available to provide specialist assistance in collaboration with our partners.

Should assistance be required please inform WHO through the usual channels.

Should this assistance be requested, please let us know what administrative and operational requirements will need to be undertaken.

Expected Actions	Questions to participants and facilitator probes:
	 At what stage does a country request support? This is an offer of support and there is no obligation placed on the country. Under what circumstances would you accept or reject this offer? What criteria is used to assess this type of offer? What would the composition of an international team look like? What would the team objective be? What support does EAC have available to support an outbreak? What role does the EAC have in coordinating support? What are the triggers for EAC activation?
Comments	Provide sufficient time

		2D/B
	Memo	
		19 th August, 2018
From:	Ministry of Agriculture	
То:	Ministry of Agriculture Longido District	
Cc:	Ministry of the Interior, Security, Health	
Subject:	Rift Valley Fever Prevention Measures	

Following positive laboratory reports indicating the presence of Rift Valley Fever and due to the risk of a large scale outbreak the Ministry of Agriculture would like to examine the outcomes of prevention and control measures.

Because the initial epidemiological cycle involves domestic ruminants, and humans mostly become infected after contact with viraemic animals, vaccination of ruminants is the favoured method of preventing human disease.

Both live and inactivated vaccines are available for livestock. The Smithburn vaccine is a modified live virus vaccine. It is immunogenic for sheep, goats and cattle, and it protects against abortion caused by a wild virus strain. However, it has a residual pathogenic effect in humans (flu-like syndrome) and ruminants (abortion, congenital malformation).

The inactivated RVF vaccine provides a lower level of protection and its production is more expensive. Moreover, it requires at least two inoculations to induce the desired level of protection.

Unfortunately stocks of vaccines are low and teams in the field are running low on specimen collection materials, particularly sampling tubes, protective latex gloves, and sampling implements. There are no rapid tests for RVF and as a result it is important to have adequate materials on hand to ensure that cases are properly investigated.

Other recommended measures include a ban on slaughtering and butchering ruminants during epizootics, the use of insect repellents and bed nets during outbreaks, the implementation of information campaigns for people at risk (farmers, veterinarians, slaughterhouse employees, butchers, etc.), and the appropriate disposal of dead animals.

In some areas culling of infected animals may be considered.

Within your groups discuss and complete at least THREE (3) but no more than FIVE (5)

bullet points that can be incorporated into a press statement.	
THIS IS AN EXERCISE MESSAGE	

Expected Actions	 Questions to participants and facilitator probes: Bullet points for press release Within your groups discuss and complete at least THREE (3) but no more than FIVE (5) bullet points that can be incorporated into a press statement.
Comments	•

Inject 3	Human Cases confirmed
VIA	Email/Handouts
FROM	
Responsible	
то	All
COPY (info)	All
SUBJECT	Human Cases
Inject time	Mid Year cycle

3A/A

THIS IS AN EXERCISE MESSAGE

WHO: Rift Valley Fever a threat in East Africa



PHOTO | CYRIL NDEGEYA | NMG

In Summary

- World Health Organisation report new cases of the virus in Kenya and Tanzania
- According to WHO, outbreaks of the virus in Africa are associated with periods of above-average rainfall.
- Cases of Rift Valley Fever, which affects animals and humans, have been reported in Kenya, and Tanzania. Rwanda and Uganda on alert.



By MARYANNE GICOBI

East Africa is suffering one of the largest outbreaks of Rift Valley Fever in recent years after the World Health Organisation reported cases of the virus in Kenya and Tanzania.

"In Tanzania, the outbreak is occurring at the same time as in Kenya. Both countries are experiencing an epizootic, with suspected human cases," said WHO in its latest weekly outbreak report.

In Tanzania and Kenya, the Ministry of Agriculture and Animal Resources confirmed cases of RVF among cattle after samples were tested at the Kenyan Reference Laboratory in Nairobi. South Sudan reported an outbreak of RVF in March and is currently containing the situation.

Heavy rainfall

The region had been experiencing heavy rainfall, which increases the chances of the outbreak — a mosquito-borne disease caused by a virus that infects both animals and humans and can result in death.

According to the World Health Organisation, RVF infections occur when people come into contact

with infected animals' blood, secretions or tissue.

In the past outbreak in Kenya in 2006, more than 150 people died and another 700 were hospitalised in the North Eastern part of the country.

In Tanzania, an RVF outbreak was reported in 2007, where at least 16 people were reported dead and another 79 infected.

3A/B



Disease outbreak news

Rift Valley fever - Kenya and Tanzania

8th September 2018

The Ministry of Health (MoH) for Kenya confirmed an outbreak of Rift Valley fever. This has also been confirmed by the ministry of Health, Tanzania in a rare joint declaration. The current outbreak is straddling the border between the countries and is affecting both Longido District (TZ) and Kadjiado County (KN).

The first patient was admitted to a hospital in Kadjaido County in North-Eastern Kenya in August with fever, body weakness, and bleeding from the gums and mouth. The patient reported having consumed meat from a sick animal; the patient died the same day.

A few days later, two relatives of the index patient were admitted. Blood samples were collected and sent to the Kenya Medical Research Institute, one of which was confirmed positive for Rift Valley fever in Mid August. As of the 1st of Septmber, a total of 52 human cases have been reported from Kadjiado county, including 14 confirmed cases and 12deaths (case fatality ratio (CFR) = 23%); 12 patients have been discharged while two are still hospitalized.

In Tanzania 5 patients were initially admitted to the health centre in Longido with fever and pain. These patients also reported consuming meat from sick animals as part of a large feast in the area. Of these patients three have subsequently died. Since this first admission a further 104 people have been admitted of which 26 have died, following a similar CFR. Clinics in Longido are struggling to cope as the number of critically ill patients continues to rise. In the last 24 hours a further 24 people have been admitted.

A high number of deaths and abortions among livestock, including cattle, sheep and goats, has been reported in Longido (TZ), Kadjiado (KN), Kitui (KN), Marsabit (KN) and Tana River (KN) counties. People living in these counties were reportedly consuming meat from dead and sick animals.

Public Health Response

A ban on slaughtering animals and restriction of livestock movement has been imposed in the affected areas.

Due to its cross border nature and the threat to public health the current outbreak has notified under the International Health Regulations. It has not been declared as a Public Health Emergency of International Concern at this time

WHO risk assessment

The high number of reported deaths and abortions in livestock is concerning, especially because the event affects nomadic communities for which diet is predominantly based on animal products. The high volume of movement of cattle and people in this area increases the risk of further spread of the outbreak both within Kenya, and to neighbouring countries.

There is concern than health services are being overwhelmed by the outbreak

WHO advice

- Reducing the risk of animal-to-human transmission resulting from unsafe animal
 husbandry and slaughtering practices. Practicing hand hygiene and wearing gloves
 and other personal protective equipment when handling sick animals or their tissues
 or when slaughtering animals is recommended.
- Reducing the risk of animal-to-human transmission arising from the unsafe consumption of raw or unpasteurized milk or animal tissue. In endemic regions, all animal products should be thoroughly cooked before eating.
- Reducing the risk of mosquito bites through the implementation of vector control
 activities (e.g. insecticide spraying and using larvicide to reduce mosquito breeding
 sites), use of insecticide-impregnated mosquito nets and repellents, and wearing
 light coloured clothing (long-sleeved shirts and trousers).
- Restricting or banning the movement of livestock to reduce spread of the virus from infected to uninfected areas.
- Routine animal vaccination is recommended to prevent Rift Valley fever outbreaks.
 Vaccination campaigns are not recommended during an outbreak as they may intensify transmission among the herd through needle propagation of the virus.
 Outbreaks of Rift Valley fever in animals precede human cases, thus the establishment of an active animal health surveillance system is essential to providing early warning for veterinary and public health authorities.

WHO advises against the application of any travel or trade restrictions to the Kenya based on the current information available on this event.

3A/		
URGENT MEMO		
	1 st September, 2018	
From:	Ministry of Agriculture, Longido, Tanzania	
To:	Ministry of Agriculture, Tanzania	
Cc:	Ministry of Health, Tanzania	
Subject:	Rift Valley Fever (RVF) outbreak expands – Multiple animal deaths	

Ministry outreach workers have reported large scale deaths of young animals across the region. The numbers are of great concern and reflect a large economic burden on pastoralists across the region. So far preliminary numbers include:

- 278 lambs and 120 older sheep
- 497 kids and 87 older goats
- 341 calves and 65 head of cattle
- 922 still born animals across common types (sheep, goats and cattle). This is an approximate number as many early deaths have not been recorded.

National Park wardens at Kilimanjaro National Park have also reported deaths in several young buffalo on the edge of the park

Similar numbers have been reported by counterparts in Kadjiado District, Kenya. This represents the largest outbreak of Rift Valley Fever for a number of years.

RVF-3

Expected Actions	 Which ministry or agency has the lead or primary responsibility for initiating and coordinating the emergency response at local and national levels? What are the plans and SOPs that need to be applied at this point? Who is the lead agency at this point? Could the lead agency change? How does the lead agency coordinate with other partners? What economic impact will this have to the region?
Comments	•

3B/A

GOV.UK uses cookies to make the site simpler. Find out more about cookies



Home > Passports, travel and living abroad > Travel abroad > Foreign travel advice

Foreign travel advice

Tanzania

Safety and security
Terrorism
Health

Entry requirements
Natural disasters
Money
Travel advice help and support

Local laws and customs

☑ Get email alerts 🔊 Subscribe to feed

Related content

About Foreign and Commonwealth Office

What to do if you're affected by a crisis

overseas

Foreign travel checklist

UK help and services in Tanzania

Summary

Still current at: 10 September, 2018

Last Update: 10 September, 2018

Latest update: Safety and security section - addition of information on travel near the

border with Mozambique

Around 75,000 British nationals visit Tanzania every year. Most visits are trouble-free.

Although most visits to Tanzania are trouble-free, violent and armed crime is increasing. Take sensible precautions to protect yourself and your belongings. See <u>Crime</u>.

Commencing in August a number of human cases of Rift Valley Fever has emerged around the popular tourist areas of Arusha, close to the Kilimanjari and Serengeti National Parks. Rift Valley Fever is a serious illness transmitted by biting insects and contact with raw meat and other unprocessed animal produsts such as fresh milk.

The FCO recommends that extra precautions are taken by travellers in this area and that people with existing health conditions, pregnant women and the elderly reconsider travel to the region at this time.

Take out comprehensive travel and medical insurance before you travel.

3B/B



The Herder's News

WE KEEP UP WITH YOU

Tempers Flare as the Government Threatens Free Movement of Animals Across Borders and Proposes Culling Programme

By UpendoNalaStaff Writer

Longido – 5 September 2018 – Angry herders took to the streets today protesting at the Namanga Border crossing with Kenya, after a local politician Mueshimiwa James Ole Mollel from Tanzania suggested that he would call for a ban on the free movement of animals across borders between Kenya and Tanzania. The protest closed the border for several hours.

Herders and farmers have suffered massive losses in recent months, as an unknown disease has killed thousands of animals, including cattle, sheep, and goats. The suggestion of a possible ban on free movement sparked rage among herders, who are already battling for survival against climate change, population growth, and disease. This too has led to closure of the livestock auction market in Tanzanaia from which many of the locals earn a living.

MueshimiwaMollel's remarks were issued after a mass movement of animals from Kenya into Tanzania. "My goal is to protect our citizens and their animals," he said, as he climbed into a police car to escape the angry protestors. "This disease must be stopped."

The herders were also concerned with rumors of a possible culling programme that has been suggested by central government. One herder stated,

"If the government goes ahead with the culling programme, I will loose my livelihood. I have already lost most of my new borne livestock this year and if the government starts a culling programme I will be left with nothing. I have already moved most of my herd away from Longido District"

Another herder stated, "The government always promises compensation, but we never see it. I'm going to move my cattle back to Kenya but I am worried about any new border restrictions. I'm worried that if I'm caught, I could be fined and my cattle culled. A few of us are thinking of getting together and moving a large group, that way the authorities will not be able to stop us, we will just go right through them."

A local veterinary spokesman stated that his staff had been receiving threats from pastoralists when trying to take specimens to measure the spread of Rift Valley Fever. The pastoralists believed that specimen collection was a way of identifying animals to be culled. Veterinary officials have been trying to reason with the pastoralists but many were aggressive and in some cases, armed.

THIS IS AN EXERCISE MESSAGE

3B/C

URGENT MEMO

8th September, 2018

From: Ministry of Health Longido District, Tanzania

To: Ministry of Health, Tanzania

Cc: EAC Secretariat

Subject: Health clinics struggling to cope

The health centres in Longido are struggling to cope with the influx of RVF patients, particularly those with serious complications from the disease. At present patients are being treated outside and in corridors which is making the situation extremely difficult to manage.

We would like to suggest the following actions:

- 1. Patients that can be moved should be transferred to facilities in Arusha which can cope with higher numbers,
- 2. Seven of the patients identified in Longido are of Kenyan origin and have expressed a desire to be transferred to facilities inside Kenya for treatment to be closer to family and friends there. There is no requirement to move them into Kenya, but they have a desired wish to travel

Currently stocks of medication are running very low and we urgent require support. Without support, the health facility will exceed capacity and services will be very difficult to maintain.

Tourism has a major role in the area as there are several popular national parks Tourism is now the number one foreign currency earner for the country equating to 7.7% GDP A travel advisory has a major impact on tourism in the country as it leads to higher insurance costs for travellers and therefore a reduction in visitor numbers Disease outbreaks can also lead to reduced tourism as people stay away from affected areas. How will you address these issues? Who will be responsible? Rumours start quickly and can be hard to control. How will you address the culling rumours and border restriction issues?

- Please advise the strategy that will be most appropriate in your area.
 Culling may have some associated security aspects as this is unlikely to be well received by the community. Culling should involve a compensation element, and this should be considered.
- Health systems are under strain due to the number of patients with complex medical needs. Is it possible to move people across border areas to support medical facilities on each side and to provide patients improved care? If so how would this be facilitated? If not, where would they go and what facilities are available for transport and treatment?

Comments

.

URGENT MEMO		
Frame	Director Kilimaniara Airport	
From:	Director, Kilimanjaro Airport	
То:	Ministry of Health, Tanzania	
Cc:	Ministry of Agriculture	
Subject:	Infectious material in luggage	

Today a passenger was intercepted carrying raw meat products through the airport at Kilimanjaro. He presented a valid boarding pass for travel to Kampala.

The raw meat products were discovered when the man arrived at the airport and placed bags on the initial screening device at the entrance to the terminal. The bag containing the meat products was wet due to leaking ice packs the person had used for preserving the product. The pack had split in places and a red material mixed with water had leaked onto security equipment including x-ray machines. There were traces of red colour on other baggage belonging to several passengers that had been in contact with the leaking produce.

The man stated that the products were from his brothers farm in Longido district and that he was taking them to his family who lived in Gulu, Uganda. He said that his brother had given him the meat as he had more than he could use as some of the animals needed to be culled due to illness.

Later one member of the man's family called him on his cell phone to tell him that his aunt was sick with fever and that he should return home. The man is currently under arrest and the material has been impounded.

Please advise.

		3C/B
URGENT MEMO		
From:	Commander, Border Post, Namanga	
То:	Ministry of Health, Tanzania and Kenya, Border Health Office	
Cc:	Ministry of Agriculture, Tanzania and Kenya, Border Agricultural Office	
Subject:	Border post incident	

We have just had four truckloads of livestock arrive at the border post at Namanga. Each truck contains approximately 20-25 head of cattle. A further truck which was travelling with the group was found to contain freshly slaughtered carcases prepared for sale in Kenya.

Inspection of the load indicates that many of the cattle are in poor condition. Some appear to be emaciated and several are struggling to stand. At least one animal is dead and has been covered in a canvas tarp in an effort to conceal it.

The trucks are also transporting 12 people including drivers. They have stated that they are from one extended family and are moving cattle from poor grazing in Tanzania to their relatives land in Kenya which has better pasture. They stated that the reason the cattle are in poor condition is that they had trouble finding transport and they had been left for too long on poor pasture. Three of the people in the group also appear ill with what appears to be a fever. Once person is struggling to stand. The leader of the group stated that they would be visiting a health clinic in Kenya first thing the following morning, but that it was probably malaria or something the people ate.

The leader also stated that the fifth truck was nothing to do with them, but this appears unlikely. During inspection the driver of the fifth truck did not reveal the contents and inspecting officers opened the consignment without wearing appropriate personal protection equipment. As a result, some of the contents split and contaminated the road surface, as well as the officers clothing and footwear. This occurred in an area with high pedestrian traffic moving to the border offices.

The group is currently being held at the border but are beginning to become aggressive, making a lot of noise and large crowd is beginning to gather. There are concerns for the welfare of the animals.

Urgent advice requested

Border control will often be involved with infectious material and handling biological hazards in times of outbreak. What protective measures are being taken? What Personal Protective Equipment (PPE) is available? Where can PPE be sourced? Once hazardous material is identified, how is it handled, stored and disposed of? How are people who may have been exposed notified, particularly tourists who may have travelled out of the country? How will you handle disputes? What is the mechanism that is in place to coordinate activities of different sectors and across different countries? Comments Comments

3D/A - End Message

THIS IS AN EXERCISE MESSAGE



Rift Valley Fever Epidemic Subsides

October 2018

Rue Moores, Staff reporter

The Rift Valley Fever Epidemic in East Africa along the border between Tanzania and Kenya is finally subsiding leaving over 100 people and countless livestock dead.

The recent outbreak has been devastating for communities in the area, particularly the pastoralists that make a living across the rich savanna that straddles the border. In some places, entire livelihoods have been erased and for a community that often measures its wealth in cattle and other livestock, the effects will last for years.

One pastoralist stated, "I have lost most of my herd. I first noticed the that the outbreak had started when my calves started dying. Then some of the adult cows became ill. I had to sell many of my herd to pay for food as I could not take milk or meat from my animals. My brother was died three weeks ago after drinking milk that doctors said may have been contaminated with the fever. I refused to let my family near the cows and I think that has saved them, but for now, I have almost nothing. It will take years to replenish my herd and I fear for my family."

The economic cost to farmers and the communities within which they live is hard to fully understand and many people are looking to the government to provide help.

ENDEX

Expected Actions	 Final Inject Set Examine the economics of recovery. Who is responsible? What recovery mechanisms are in place, Is there compensation to be paid and how is this funded and accounted for? Are mechanisms transparent in order to avoid conflict?
Comments	•

Annex L: DRILL MATERIAL

Press Release Drill

5 September 2018

1A-a — Press release

Florian's reference materials

Task: proactiveoutreachmaterialstocontact Partner States for update information.

2A-a Memo (internal documentaboutdyinganimals)

(Kajiadoregionnotifies Nairobi office — regional to national)

Task: Tech officers (veterinaryshareswithcommunicationsofficers);

specimenssentforlaboratoryanalysisand expert deployment.

Task: Florian twophonecallsforproactiveoutreachtocommunicationsofficersof TZ and Kenya —

transparency, trust

2A-b — News item (mysteriousanimaldeaths)

Task: Florian outreachtocommunicationsofficers in PS

Tasks:

Investigative journalists — followsup; asksquestionstopartnerstatescommunicationsofficers

2B-c — Socialmedia (cullingrumors)

Task: Investigative journalists to seek info; contactle a dership,

veterinaryandtourismofficersaboutrumors

2C-a — Malaria memo (patientsaren'thealing)

Task: Investigative journalistinterviewscommunitymembers

Task: Rumourabout fake drugsbeingdistributed in communities

LIVE REPORT FOR JOURNALISTS!!!!!

Interview communitymemberaboutdeathofanimals.

2C-b — BBC News (deathof livestock)

Task: Florian hearsnews on radioandsees BBC report online. Contactscommunicationsofficers in

partnerstates

Journalist: Investigating; askingforconfirmationabout BBC report

2D-b — MinistryofAg in TZ (confirmingoutbreakandannouncingshortageofvaccine)

Task: Florian drafts press release

Annex M – Related Resources

Links to related resources:

Video Material

https://youtu.be/7JX8WAYz U8

https://youtu.be/aXYRHUO1vll

https://youtu.be/- NDP_Ivu2M

Photography Material

https://drive.google.com/open?id=1Dnsq6eSFxsFUJk1db4QxU9mUEqZMG5ZO

Guidance documents

Design of Simulation Exercises

http://www.who.int/ihr/publications/WHO-WHE-CPI-2017.10/en/

Deutsche Gesellschaft für Internationale Zusammenarbeit (GIZ) GmbH

Friedrich-Ebert-Allee 36 + 40

53113 Bonn

Telefon: +49 228 44 60-0 Fax: +49 228 4460-17 66

Dag-Hammarskjöld-Weg 1-5

65760 Eschborn

Telefon: +49 6196 79-0 Fax: +49 6196 79-11 15

info@giz.de

WHO Headquarters in Geneva

Avenue Appia 20 1202 Geneva

Telephone: +41-22-7912111

World Health Organization - Regional Office for Africa

Cité du Djoué, P.O.Box 06 Brazzaville Republic of Congo

Telephone: +(47 241) 39402

Fax: +(47 241) 39503

Email: afrgocom@who.int