

WHO/PQS/E003/RF03.4 Original: English Distribution: General

TITLE: Refrigerator or combined refrigerator and water-pack freezer: intermittent mains powered, compression cycle

Specification reference: E003/RF03.4
Product verification protocol: E003/RF03-VP.3
Issue date: 6 July 2010
Date of last revision: 2 February 2018

Contents

1.	Scope		2
2.	Normat	ive references	3
3.	Terms a	and definitions	4
4.	Require	ements	6
4	.1 Ge	neral	6
4		formance	
	4.2.1	Operating temperature range	
	4.2.2	Refrigeration cycle	
	4.2.3	Design of vaccine storage compartment	
	4.2.4	Vaccine freeze protection classification	
	4.2.5	Water-pack freezing capacity (combined units only)	
	4.2.6	Water-pack storage compartment capacity (combined units only)	
	4.2.7	Temperature control	
	4.2.8	Thermostat	
	4.2.9	Temperature monitoring and thermometer	
	4.2.10	Indicator light	
	4.2.11	Holdover times	
	4.2.12	Minimum rated ambient temperature	
	4.2.13	Power system requirements and consumption	
	4.2.14	Condensation management and defrosting	
	4.2.15	Lock	
	4.2.16	Corrosion resistance	
	4.2.17	Electrical safety rating	
	4.2.18	Markings and labelling	
	4.2.19	Vaccine storage advice	
	4.2.20	Electromagnetic compatibility	
4		vironmental requirements	
	4.3.1	Ambient temperature range during transport and storage	
	4.3.2	Ambient humidity range during transport, storage and use	
4		ysical characteristics	
	4.4.1	Overall dimensions	
	4.4.2	Weight	
4		erface requirements	
	4.5.1	Electrical components	
		Power lead	

4	4.6	Human factors	13
	4.6.	1 General design	13
	4.6.	2 Control panel, indicator light, and thermometer	13
	4.6.	3 PQS stickers	13
4	4.7	Materials	13
	4.7.	1 Refrigerant	13
	4.7.	2 Thermal insulation foaming agents	14
	4.7.	3 Other restricted materials	14
4	4.8	Warranty	14
4	4.9	Servicing provision	
	4.9.	1 Essential spare parts and user maintenance tools/supplies	14
4	4.10	Disposal and recycling	
4	4.11	Instructions	
	4.12	Training	
	4.13	Verification	
5.	Pac	kaging	16
6.	On	*4 · * · · · · · · · · · · · ·	17
v.	OII	-site installation	1/
7.		-site installationduct dossierduct dossier	
	Pro	duct dossier	17
7.	Pro On	duct dossiersite maintenance	17 17
7. 8.	Pro On Cha	duct dossier	17 17 17
7. 8. 9. 10.	Pro On Cha	duct dossiersite maintenanceange notification	17 17 17 18
7. 8. 9. 10. An	Pro On Cha Def	duct dossiersite maintenanceange notificationect reporting	17 17 17 18 19
7. 8. 9. 10. An	Pro On Cha Def anex 1	duct dossiersite maintenanceange notificationect reporting: : Temperature zone symbol for refrigerators	17 17 17 18 19
7. 8. 9. 10. An An	Pro On Cha Def anex 1 anex 2	duct dossiersite maintenanceange notificationect reporting	17 17 18 19 20

1. Scope

This specification defines the requirements for a mains-powered compression cycle appliance that includes a refrigerator for storing vaccines, or that includes a combined vaccine refrigerator and water-pack freezer. Products in this category of appliances are used primarily in areas with an intermittent electricity supply (e.g. eight to 20 hours of reliable electricity per typical day; or less than eight hours of reliable electricity per typical day). Some technologies may also be suitable for as little as four hours of electricity per day. The type testing protocol (**PQS E003/RF03-VP.3**) is used to verify these and other capabilities. Intermittent mains power may be supplied through grid electricity or from a generator on-site. Three temperature zone designations are described: moderate zone, temperate zone and hot zone. However, all appliances are tested at +43°C at minimum. In addition, appliances are tested to establish a minimum rated ambient temperature designation.

Appliance design must account for performance degradation over the 10-year target life of the appliance in order to sustain acceptable temperature range and water-pack freezing capacity and other appliance features (if included).

The build quality of the appliance and all ancillary components must be consistent with the conditions under which these appliances are used, including, but not limited to, the following:

- Transport by air, sea and over rough, dusty road surfaces,
- High temperatures in transport, storage and operation,
- Low temperatures in transport, storage and operation,
- High humidity in transport, storage and operation,
- Operating locations with high wind and high density of dust particles,
- Operating locations near corrosive marine environments,
- Users with inconsistent training, and/or
- Users with no specific maintenance tools.

2. Normative references

(use most recent version of each reference)

EMAS: European Union Eco-Management and Audit Scheme.

EN ISO 6270-1 / ASTM D2247 / EN 13523-26: Determination of resistance to humidity – Part 1: Continuous condensation.

EN ISO 6270-2 / EN 13523-25: Determination of resistance to humidity - Part 2: Procedure for exposing test specimens in condensation-water atmospheres.

GHS Rev 5. United Nations: Globally Harmonized System of Classification and Labelling of Chemicals.

IEC 60335-1: Amendment 1: Household and similar electrical appliances - Safety - Part 1: General requirements.

IEC 60335-2-24: 2007: Household and similar electrical appliances - Safety - Part 2-24: Particular requirements for refrigerating appliances, ice-cream appliances and ice-makers.

IEC 60364-1: 2005: Low-voltage electrical installations - Part 1: Fundamental principles, assessment of general characteristics, definitions.

IEC 61000-6-1 edition 2.0: 2005: Electromagnetic compatibility (EMC) Generic standards - Immunity for residential, commercial and light-industrial environments.

IEC 61000-6-3 edition 2.1: 2011: Electromagnetic compatibility (EMC) Generic standards - Emission standard for residential, commercial and light-industrial environments.

IEC 62552: 2007: Household refrigerating appliances – Characteristics/tests.

ISO 2409: 2013: Paints and varnishes – cross cut test (external cabinet).

ISO 6272 / EN 13523-5: Impact resistance - external cabinet.

ISO 9001: Quality Management Systems – Requirements.

ISO 14001: 2004: Environmental management systems - Requirements with guidance for use.

ISO 20282-1: 2006: Ease of operation of everyday products - Part 1: Context of use and user characteristics.

ISO/IEC 17025: 2005: General requirements for the competence of testing and calibration laboratories.

WHO/PQS/E005/IP01: Water-packs for use as ice-packs, cool-packs and warm-packs.

WHO/PQS/E006/TH02.2: Fixed gas or vapour pressure dial thermometer. WHO/PQS/E006/TH06.2: Integrated electronic maximum-minimum thermometer, with factory programmed alarms, for vaccine refrigerators and freezers.

3. Terms and definitions

Acceptable temperature range: The acceptable temperature range for storing vaccine is $+2^{\circ}$ C to $+8^{\circ}$ C. However, transient excursions outside this range will be tolerated, within the following limits:

- No excursion must exceed $+20^{\circ}$ C ($\pm 0.5^{\circ}$ C) for any amount of time,
- No excursion must drop below -0.5°C for any amount of time,
- No excursion must drop below 0°C for longer than 1 hour, and
- Following an excursion below 0°C, the appliance must return to safe operating temperature (i.e. consistently between +2°C and +8°C) within two hours. This duration will be measured from the moment the temperature drops below 0°C and up until it returns to +2°C.

The cumulative effect of any excursions within the above range will be assessed over the five-day period of the *day/night* test. For this test, the calculated mean kinetic temperature (MKT)¹ must remain within the range +2°C to +8°C when the default activation energy is set at 83,144 kJ per mol. Using the recorded temperature data, an MKT figure will be calculated for each sensor. The worst-case result will determine the outcome of the test. Excursions in other tests will be noted and must not exceed the defined upper and lower limits.

<u>Cool-down time</u>: The time required to initially cool an appliance to achieve stable operating conditions within the acceptable temperature range for vaccine storage and achieve its' full holdover time.

<u>Freezing temperature on walls / lining of vaccine compartment</u>: For sensors placed in direct contact with the walls/lining of the vaccine compartment, freezing temperature is defined as any of the following conditions:

- Excursion between -0.5°C and 0°C for longer than one hour,
- Excursion equal to or below -0.5°C for any amount of time, and/or
- Inability to return to safe operating temperature (i.e. consistently between +2°C and +8°C) within two hours following an excursion equal to or below 0°C.

<u>Freeze protection classification:</u> The freeze protection classification is based on the number of user interventions required to ensure freeze protection.

- Grade A, user-independent freeze protection (UIFP): when the appliance is used within its nominated temperature range (upper hot zone temperature +43°C and minimum rated ambient temperature) there is no intervention required by the user to ensure that the vaccines will not be exposed to freezing temperatures outside of the acceptable temperature range, whatever the position of the vaccines in the vaccine storage compartment.
- <u>Grade B, user-dependent freeze protection (UDFP):</u> Even if the appliance is used within its nominated temperature range, the user must comply with

¹ Refer to Seevers, R. et al. The Use of Mean Kinetic Temperature (MKT) in the Handling, Storage and Distribution of Temperature Sensitive Pharmaceuticals. Pharmaceutical Outsourcing, May/June 2009.

- a procedure provided by the legal manufacturer and requiring one level of intervention (e.g. the requirement to use baskets or any other single item constitutes one level of intervention by the user) in order to ensure that the vaccines will not be exposed to freezing temperatures outside of the acceptable temperature range.
- Grade C, user-dependent freeze protection (UDFP): Even if the appliance is used within its nominated temperature range, the user must comply with a procedure provided by the legal manufacturer requiring more than one level of intervention (e.g. the requirement to use baskets and insulation barriers or covers) in order to ensure that the vaccines will not be exposed to freezing temperatures outside of the acceptable temperature range.

Gross volume: The measured volume of the airspace inside the internal compartment of the appliance with the door or lid shut. For combined appliances, the gross freezer volume and the gross refrigerator volume are reported separately. Holdover time: The time in hours during which all points in the vaccine compartment remain between +2°C and +8°C, at the maximum ambient temperature of the temperature zone for which the appliance is rated, after the power supply has been disconnected.

<u>Hot zone</u>: Hot zone appliances must operate at a steady +43°C ambient temperature and over a +43°C/+25°C day/night cycling temperature range. In writing: Communication by letter, fax or email.

<u>Legal manufacturer</u>: The natural or legal person with responsibility for the design, manufacture, packaging and labelling of a product or device before it is placed on the market under the person's own name, regardless of whether these operations are carried out by that person or on that person's behalf by a third party.

<u>Minimum rated ambient temperature</u>: The lowest constant ambient temperature at which the acceptable temperature range can be maintained with a full vaccine load. All models must be able to operate at a continuous minimum ambient temperature of +10.0°C or lower whilst maintaining the acceptable temperature range.

Moderate zone: Moderate zone appliances must operate at a steady +27°C ambient temperature and over a+27°C/+10°C day/night cycling temperature range.

<u>Montreal Protocol</u>: Montreal Protocol on Substances that Deplete the Ozone Layer.

<u>Primary container:</u> Vial, ampoule, prefilled device, plastic dispenser or tube containing vaccine or diluent. Some products are supplied in a light card carton containing a single vial, ampoule, vial pair, vial-ampoule pair, or prefilled device. <u>Reseller:</u> A commercial entity, licensed to act on behalf of a Legal Manufacturer, and which carries product liability and warranty responsibilities no less onerous than those carried by the Legal Manufacturer.

<u>Temperate zone</u>: Temperate zone appliances must operate at a steady +32°C ambient temperature and over a +32°C/+15°C day/night cycling temperature range.

<u>User-dependent freeze protection (UDFP)</u>: Refrigeration technology that requires appliance users (e.g., healthcare workers) to perform specific actions (user interventions) in order to ensure vaccine protection against freezing temperatures (e.g. store vaccines in baskets, away from compartment wall surfaces).

<u>User-independent freeze protection (UIFP)</u>: Refrigeration technology that requires appliance users (e.g. healthcare workers) to perform no specific actions (user interventions) in order to ensure vaccine protection against freezing temperatures. <u>User intervention</u>: Any activity that is required to be executed by appliance users in order to ensure vaccine protection against freezing. Activities could include, but are not limited to, basket storage, storage compartment covers, thermostat/fuel adjustment, and combustion component replacement.

<u>Vaccine net storage capacity</u>: The net storage capacity is the space where it is suitable (both thermally and ergonomically) to store vaccines with any components necessary to operate within the acceptable temperature range fully prepared and in place. If a legal manufacturer would declare more than one vaccine storage capacity for the same internal and external dimensions, they must prequalify with different branding, one model for each different storage volume. This capacity will be published as volume in litres.

<u>Water-pack</u>: A flat, leak proof, plastic container, filled with tap water, complying generally with specification **PQS/E005/IP01**.

<u>Water-pack freezing capacity</u>: The daily maximum weight and number of water-packs which can be fully frozen, in one batch, during a 24-hour freezing cycle. <u>Water-pack storage capacity</u>: The maximum number of fully frozen water-packs that can remain fully frozen at the end of water-pack storage compartment testing.

4. Requirements

4.1 General

Mains-powered compression-cycle refrigerators, with or without water-pack freezing compartment, are used primarily in areas with an intermittent electricity supply (e.g. eight to 20 hours of reliable electricity per typical day, less than eight hours of reliable electricity per typical day).

Net vaccine storage capacity bands of the refrigerator are based on the capacity bands prescribed and utilized by UNICEF SD. These are: < 30 L; 30 L < 60 L; 60 L < 90 L; 90 L < 120 L; 120 L < 150 L, $\ge 150 L$ and above.

4.2 Performance

4.2.1 Operating temperature range

The operating temperature range is indicated on the temperature zone rating sticker attached to appliance front (see Annex 1). All appliances must be able to maintaining the acceptable temperature range in the vaccine storage compartment when operating in the hot zone ($+43^{\circ}$ C) and at a minimum rated ambient temperature of $+10^{\circ}$ C or lower.

4.2.2 Refrigeration cycle

Compression-cycle unit operating on alternating current electricity.

4.2.3 Design of vaccine storage compartment

The vaccine storage compartment must be designed so that no part, which is outside the acceptable temperature range, can be used to store vaccines either by inadvertent or deliberate misuse. As per the freeze-protection classification features, appliances complying with this requirement without demanding any intervention from the user will be published as Grade A. Others will be published as Grade B or Grade C depending on the level of interventions required. The vaccine storage compartment must provide some means (such as baskets) to enforce physical separation between the vaccines and any surfaces that potentially have condensate on them (such as the floor, ceiling and/or walls of the compartment).

4.2.4 Vaccine freeze protection classification

The vaccine freeze protection classification is indicated on the freeze protection classification sticker attached to appliance front (see Annex 4). The amount of user intervention required to ensure that the vaccines will not be exposed to freezing temperatures when the appliance is used within its nominated temperature range and minimum rated ambient temperature will be classified and reported as **follows:**

- **Grade A**, user-independent freeze protection (UIFP): when there is no user intervention required to ensure that the vaccines will not be exposed to freezing temperatures whatever the position of the vaccine in the vaccine storage compartment.
- **Grade B**, user-dependent freeze protection (UDFP): when the user must comply with a procedure provided by the legal manufacturer and requiring one level of user intervention (e.g., the requirement to use baskets to avoid vaccine freezing temperatures constitute one level of user-intervention).
- **Grade C**, user-dependent freeze protection (UDFP): when the user must comply with a procedure provided by the legal manufacturer requiring two or more levels of user interventions (e.g., a refrigerator that not only requires the use of baskets but also requires use of removable thermal barriers constitutes two levels of user intervention).

4.2.5 Water-pack freezing capacity (combined units only)

In combined units with freezer compartment, a minimum of 1.6 kg and not less than 2.4 kg per 50 litres of gross freezer volume must be frozen per 24 hours.

Additionally, a new methodology for measurement of ice production is presented in Annex 3. This will be reflected in the verification protocol for freezers.

4.2.6 Water-pack storage compartment capacity (combined units only)

The freezer compartment to hold a minimum of 3.2 kg of fully frozen water-packs and at least twice the daily water-pack freezing capacity determined by **E003/RF03-VP.3**. The water-packs must comply with **E005/IP01**.

4.2.7 *Temperature control*

Refrigerator compartment: The zone within the vaccine compartment that is designated for vaccine storage must remain within the acceptable temperature range during any continuous ambient temperature test(s) or day/night cycling temperature test(s). Combined units must achieve this performance with or without water-packs in the water-pack compartment.

Water-pack freezing compartment: The water-pack freezing compartment (if present) must remain below -3°C under the same ambient conditions and the minimum weight of water-packs described in Clause 4.2.5 must remain fully frozen at the end of the power-off cycle.

4.2.8 Thermostat

The thermostat must be set to prevent freezing in any part of the vaccine storage compartment. The thermostat must be effective throughout the ambient operating temperature range (down to the minimum rated ambient temperature – see Clause 4.2.12). It must be designed so that it cannot be adjusted by the user. A means for adjustment by a technician is acceptable provided the device is protected from user interference (e.g. by location within the appliance cabinet). Alternatively, programmable thermostats may be password-protected. Bulb and capillary tube thermostats are not acceptable.

4.2.9 Temperature monitoring and thermometer

The refrigerator compartment must be equipped with a temperature monitoring device that supports the transfer of data to another system for the purposes of analysis. It must also be equipped with a display that can be read without opening the appliance.

Two types of temperature monitoring systems are permitted for use:

- 1. Externally readable cabinet-mounted electronic thermometer conforming to PQS specification **E006/TH06**, with a 30-day temperature logger placed either inside the vaccine compartment or externally if supplied with probe and wire.
- 2. An integrated remote temperature monitoring device conforming with PQS specification **E006/TR03**, with external display or coupled with a device that has a display.

The temperature monitoring device currently required is the currently prequalified disposable 30-day temperature logger, certified by WHO PQS as complying with PQS specification **E006/TR06.3**, with or without an external sensor lead, located in an integrated holder within the vaccine storage compartment. The holder must be positioned so that the device can easily be read by the health worker, and must be located so that temperature readings are taken in the coldest temperature spot within the compartment.

Integration of temperature monitoring devices with the refrigerator must satisfy the following requirements:

- The display must be visible to the healthcare worker from outside the refrigerator. In case the integrated device has no display, it must be coupled to another device that has an external display.
- In accordance with WHO policy, a backup system of temperature display must be provided in the form of a digital, a stem or a vapour thermometer.
- If the manufacturer ships temperature monitoring devices with refrigerators, the temperature monitoring device and its battery are not adversely impacted by the shipping and storage conditions as specified in Clause 4.3.
- If the manufacturer ships temperature monitoring devices separately, they should arrive at the same destination as the refrigerator shipment, on the same date, and addressed to the same consignee. This is necessary to allow for smooth in-country receipt and assembly of the refrigerators and temperature monitoring devices. Separate shipments of temperature monitoring devices must be tracked and coordinated by the refrigerator manufacturer.
- The refrigerator manufacturer must also provide the consignee with replacement temperature monitoring devices throughout the 10-year expected lifetime of the refrigerator, so that the temperature monitoring device is always active on-site. This cost is expected to be included in the upfront price of the refrigerator that is quoted to WHO PQS. Scheduled replacement dates of the temperature monitoring devices must also be mentioned by the refrigerator manufacturer in the instructions (see Clause 4.11).

4.2.10 Indicator light

A minimum of one green LED indicator light is required to be located on the front or top of the appliance to alert users that the cooling system is actively operating. A constant green LED light is required to indicate that the compressor or cooling system is active and the light is to go off when the compressor or cooling system is off.

Optionally, additional indicator lights may be added to indicate other operating conditions including temperature and faults.

4.2.11 Holdover times

Holdover times of refrigerators will henceforth be categorized as follows:

- **Short**: Holdover 20 hours \leq 48 hours.
- **Medium**: Holdover 48 hours ≤120 hours.
- **Long**: Holdover 120+ hours.

4.2.12 Minimum rated ambient temperature

All models must be able to operate at a continuous minimum ambient temperature of +10.0°C or lower whilst maintaining the acceptable temperature range. The maximum performance rating is achieved if the vaccine load remains within the acceptable temperature range at -10°C. A freeze-prevention circuit may be required to protect against freezing at low ambient temperatures.

4.2.13 Power system requirements and consumption

Direct supply of mains electricity. Options for 220-240 volt 50/60 Hz and 100-127 volt 50/60 Hz are to be offered. Performance is to be identical for all options, regardless of the nominal voltage and frequency rating of the appliance.

At 22% below manufacturers stated voltage, 10 out of 10 cold starts and 10 out of 10 hot starts must all be successful.

No standard set, however electricity consumption will be reported.

4.2.14 Condensation management and defrosting

The environmental conditions within the vaccine storage compartment must be designed so that vaccine primary containers and vaccine cartons are not exposed to levels of humidity which may cause damage to cartons or primary container labels or create a risk of mould growth.

To alleviate humidity damage, legal manufacturers are to include refrigerator design features and/or provide containers for vaccine storage. Condensate and defrost drainage must be provided in all refrigerator and freezer compartments. If used, the defrost switch (or switches) must be accessible to the user without tools but must be protected from accidental changes in position.

4.2.15 Lock

The door or lid must be fitted with a lock. Two keys are to be supplied with every unit.

4.2.16 Corrosion resistance

The legal manufacturer must certify compliance that internal and external cabinet, lid and frame are protected against corrosion as appropriate to EN ISO 6270-1 / ASTM D2247 / EN 13523-26, EN ISO 6270-2 / EN 13523-25, ISO 6272 / EN 13523-5 and ISO 2409: 2013.

4.2.17 Electrical safety rating

The legal manufacturer must certify compliance with IEC 60335-1, IEC 60335-2-24 and IEC 60364-1.

4.2.18 Markings and labelling

Compressors must be marked with the blue identifying symbol shown in Annex 2. In addition, the cabinet must be permanently marked, near the compressor position, with the chemical name of the refrigerant or with the refrigerant number, formula or proportion (for blended refrigerants). Appliances operating on R600a must be marked with the warning symbols shown in Annex 2.

All appliances must label hazardous materials and include a Safety Data Sheet. Label and Safety Data Sheet must comply with the Globally Harmonized System for the Classification and Labelling of Chemicals **GHS Rev.5**. The appliance must carry the following additional information fixed to the front of the cabinet: manufacturer and model number (unless already located on the front of the unit), serial number, date of manufacture, PQS identification number, applicable service phone number and website URL. This label to remain readable for the expected life of the appliance.

4.2.19 Vaccine storage advice

All units must carry a factory-fitted non-removable label, designed to last the lifetime of the appliance and carrying the following information:

- *Vaccine refrigerators:* Vaccine storage instructions and the appropriate temperature zone symbol as Annex 1.
- *Combined units:* Vaccine storage instructions, water-pack freezing instructions and the appropriate temperature zone symbol as Annex 1.

The instructions should be fixed to the lid of chest refrigerators and near the top of the door on upright refrigerators. Instructions should be in one of the languages specified in Clause 4.11, as indicated by the purchaser at the time of ordering. If the appliance is graded other than "A" and removable baskets are required to avoid freezing temperatures, fix a multi-lingual warning within the refrigerator instructing users to *Store vaccine in baskets only* or other appropriate instruction.

4.2.20 Electromagnetic compatibility

The legal manufacturer must certify compliance with the requirements of the latest edition of **IEC 61000-6-1** and **IEC 61000-6-3**.

4.3 Environmental requirements

4.3.1 Ambient temperature range during transport and storage

The ambient temperature range during transport and storage is -30°C to +70°C when the product is inactivated.

4.3.2 Ambient humidity range during transport, storage and use

The ambient humidity range during transport, storage and use is 5% to 95% RH, non-condensing.

4.4 Physical characteristics

4.4.1 Overall dimensions

To allow for manoeuvring through corners, corridors and doorways, the minimum dimension of the product (either length, width or height) should not exceed 710 mm; exceptionally a minimum dimension up to 830 mm can be accepted, but this will restrict the number of sites where the appliance can be installed. The maximum dimension must not exceed 1700 mm and the maximum diagonal (corner to corner) dimension must not exceed 1850 mm.

4.4.2 Weight

Mechanical lifting equipment will typically not be available at the installation sites. It is recommended that the refrigerator and any associated components should be designed for lifting in such a way that no single worker is required to carry more than 25 kg whilst working on their own, or in a group.

4.5 <u>Interface requirements</u>

4.5.1 Electrical components

Every appliance must be provided with either an integrated or a standalone voltage stabilizer. The voltage stabilizer must be certified by WHO PQS as complying with PQS specification **E007/VS01.2**.

All electrical components must be compatible with voltage stabilizers that use tap-changing technology. If the product contains components that are incompatible with this type of voltage stabilizer it must be supplied with an appropriate device of equivalent performance to those voltage stabilizers that are currently prequalified in PQS section E007. A warning must be affixed to the unit stating the type(s) of voltage stabilizer that may be used, and the user's manual and spare parts list must clearly record this warning.

4.5.2 Power lead

The product is to be supplied with a power lead with a sealed-on plug compatible with the electricity socket standard in the country where the equipment is to be installed. The power lead must be at least 1.5 meters and not more than 2.0 meters in length.

4.6 Human factors

4.6.1 General design

The product must be useable by the widest practicable range of active health workers, regardless of age, gender, size or minor disability, including colour blind users and long-sighted people without glasses, in accordance with the general principles laid out in **ISO 20282-1: 2006**.

4.6.2 Control panel, indicator light, and thermometer

Controls, thermometer and other visual displays may be positioned on the front of the unit; preferably as close to eye level as possible. Alternatively, they may be mounted on top of the unit at a height not exceeding 1.3 metres. If a low-level position is essential, the display should be aligned so that it can easily be read without the user having to squat or kneel down. The on and off and/or defrost switch, if present, should be recessed or otherwise protected so that it is not possible to inadvertently activate it.

4.6.3 PQS stickers

In addition to the PQS temperature zone sticker the device should carry the following additional information:

- Manufacturer and model number (unless already located on the front of the unit), serial number, date of manufacture, PQS identification number, applicable service phone number and website URL fixed to the front of the cabinet.
- An operations and maintenance pictogram fixed to the lid or near the top front of chest refrigerators and near the top of the door on upright refrigerators.

PQS stickers should remain readable for the expected age of the equipment.

4.7 Materials

4.7.1 Refrigerant

Appliances are required to use HC refrigerants such as R600a or other gases with $GWP \le 11$ and zero ozone depletion potential (ODP).

Existing appliances with HCFC refrigerants including R134a will be phased out over a transition period of four years from the issue date of this publication.

The suitability of alternative refrigerant gases will continue to be assessed and preference will be given to products that use gases with low global warming potential (GWP).

4.7.2 Thermal insulation foaming agents

Any gas complying with the limitations and deadlines set by the Montreal Protocol on the elimination of ozone-depleting chemicals.

4.7.3 Other restricted materials

The product and its constituent components, including batteries, must not contain lead, mercury, cadmium, hexavalent chromium, polybrominated biphenyls (PBB) or polybrominated biphenyl ethers (PBDE).

4.8 Warranty

The product is to be covered by a two-year replacement warranty in the event of any component failure arising from defective design, materials or workmanship.

The warranty period begins on the date of shipment from the legal manufacturer.

4.9 <u>Servicing provision</u>

The product must be designed, and components selected, with the aim of achieving a zero-repair life of not less than 10 years.

4.9.1 Essential spare parts and user maintenance tools/supplies

All sites are to be supplied with one complete user maintenance kit consisting of all necessary operations and maintenance tools as proposed by the legal manufacturer. Based on product design and requirements the type and quantity of spare parts, basic installation tools/supplies, user and technician maintenance manuals (see Clause 4.11), must be determined and agreed upon in advance of order placement. As a minimum, each appliance to be supplied with 10 spare fuses of all fuse size and type used in the appliance. The spares fuses are to be attached within or on the appliance.

Legal manufacturers are to publish a list of spare parts recommended for purchases of 10 and 50 appliances and power systems. The legal manufacturer must ensure supply of spare parts for a minimum of five years from the time of cessation of the last production of equipment. Spare parts are to be provided in kit form for storage in appropriate quantities at National or Sub-national level in the purchasing country, as agreed with the purchasing agency.

4.10 Disposal and recycling

The legal manufacturer is to provide information to the buyer on the hazardous materials contained within the system and suggestions for resource recovery/recycling and/or environmentally safe disposal. For legal manufacturers from the European Union, WEEE compliance in accordance with European Union Directive 2002/96/EC is mandatory.

4.11 Instructions

Printed user, installation and routine maintenance instructions specifically directed at the health centre or store staff must be pictorial. All key information should be summarized on a single sheet fixed onto the appliance cabinet; the sheet should be sufficiently durable to last the life of the product and must be available in Arabic, Mandarin Chinese, English, French, Russian and Spanish. In addition supporting video material supplied on DVD and/or online can be supplied to assist the instructor when delivering on-site user training.

The manufacturer can maintain a core set of manuals in one language, but must be able to provide translations in any of the aforementioned UN languages if requested. The manufacturer can also store the manuals on their websites, with links that are shareable when requested.

The user, installation and maintenance documents must address five aspects.

- 1. *Introductory information*. Must include:
 - Title page with image of unit, supplier name, supplier model number, POS code and version number;
 - Table of contents;
 - General information on unit, its functionality and intended use; and
 - Relevant warnings related to transportation, any corrosive or toxic substances in the construction of the appliance, power source or disposal.
- 2. Model specifications and details. Must include:
 - Detailed technical specifications, including wiring diagram;
 - Parts and equipment list;
 - Detailed technical specifications, including wiring diagram;
 - Safety procedures, including warranty information and supplier contact information; and
 - Directions for safe transportation.
- 3. Installation and operation. Must include:
 - Detailed installation procedure, including installation checklist;
 - Cool-down time to achieve both acceptable temperature range and full holdover time;
 - Detailed operational procedures covering both vaccine storage, as well as ice-pack / cold-pack preparation; and
 - Disposal guidelines.

4. *Maintenance*. Must include:

- Detailed guidance on preventative maintenance, including checklists and standard operating procedures (SOPs);
- Troubleshooting guide for corrective maintenance, including table detailing common issues and step-by-step remedial actions;
- Typical replacement cycle for spare parts; and
- Recommended replacement dates for temperature monitoring devices (see Clause 4.2.9).

5. Format and usability. Additional guidance:

- Include clear graphics to illustrate tasks, with multiple view-points (e.g. top, side) and clear labelling;
- Publish in English, with translations readily available in all UN languages (Arabic, English, French, Mandarin, Russian, and Spanish). Translations to other languages specific to certain countries are to be provided if requested by the buyer;
- Be specific to a given model and avoid covering multiple devices in same document:
- Have a clear and consistent structure that covers installation, operation and maintenance and repair; and
- Be accessible and downloadable from a central repository.

Installation, repair and servicing instructions must be supplied in printed format, and optionally on DVD and/or online to instruct the installation teams in installation standards and practices specific to the product and its power system.

4.12 **Training**

Not required.

4.13 Verification

In accordance with PQS Verification Protocol E003/RF03 -VP.3.

5. Packaging

Manufacturers must be aware that products may be exposed to very high temperatures during shipping and dockside storage and must take appropriate actions to mitigate this risk.

Materials used for packaging the finished appliance are to be free of ozone-depleting compounds as defined in the Montreal Protocol.

The packaging is to be a sturdy export quality and of a commercial standard that will provide adequate protection of the goods for carriage by air, sea and/or road to final destinations worldwide, including remote locations under adverse climatic and storage conditions and high humidity. The packaging is to be not less than 17kN edge crush resistance with minimum 60% remaining with 90% humidity at a temperature of +70°C (tropical conditions).

To avoid destructive unpacking prior to installation, legal manufacturers are encouraged to add a re-sealable observation opening in their packaging to aid inspectors in finding labelling and/or placing additional markings prior to installation. Instructions on the packaging alerting inspectors to use of the opening and what information will be revealed are also advised.

The general specification of shipping containers will be subject to agreement with the individual procurement agencies.

6. On-site installation

Not required.

7. Product dossier

The legal manufacturer or reseller must provide WHO with a prequalification dossier containing the following:

- Dossier examination fee in US dollars.
- General information about the legal manufacturer, including name and address
- Unique identification reference for the product type.
- Brand name of the appliance.
- Full specifications of the appliance being offered, covering all the requirements set out in this document, including details of product marking and traceability.
- A comprehensive set of photographs showing all external surfaces of the unit, the interior layout, the compressor and a close-up of the thermometer and the control panel.
- Certified photocopies of all type-approvals obtained for the product, including CE marking and the like.
- Certified photocopies of the legal manufacturer's ISO 9001 quality system certification.
- Where relevant, certified photocopies of the legal manufacturer's ISO
 14001 certification, EMAS registration or registration with an equivalent
 environmental audit scheme. Conformity with an environmental audit
 scheme is not mandatory; however, preference will be given to
 manufacturers who are able to demonstrate compliance with good
 environmental practice.
- Laboratory test report(s) proving conformity with the product specifications.
- Indicative cost of the product per unit, per 10 units and per 100 units, EXW (Incoterms 2010).

8. On-site maintenance

Maintenance will be carried out by the end-user and/or their agents.

9. Change notification

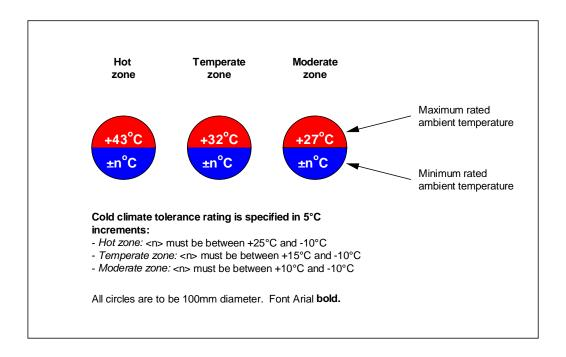
The legal manufacturer or reseller is to advise WHO in writing of any changes which adversely affect the performance of the product after PQS prequalification

has taken place. Any change that WHO considers would alter the test results obtained against the PQS verification protocol **E003/RF03-VP.3** will result in a request for the product to be retested.

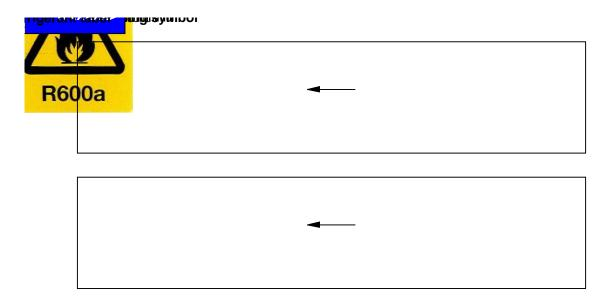
10. Defect reporting

The legal manufacturer or reseller is to advise WHO and the UN purchasing agencies in writing in the event of safety-related product recalls, component defects and other similar events. If requested to do so by WHO/UNICEF, the manufacturer is to submit a report to WHO/UNICEF stating the number of affected systems and the number of component repairs/replacements provided, together with copies of any associated field reports.

Annex 1: Temperature zone symbol for refrigerators



Annex 2: Refrigerant symbols



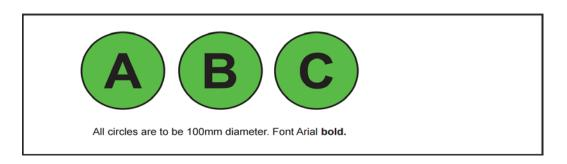
Annex 3: Fully frozen water-pack determination

The following tests are used to determine whether a water-pack is fully frozen, partially frozen or unfrozen. While the assessment is not 100% accurate, misclassifications are usually conservative in nature: water-packs that are fully frozen are sometimes classified as partially frozen rather than partially frozen water-packs being classified as fully frozen. A fully frozen water-pack contains only ice. A partially frozen water-pack contains both ice and water. An unfrozen water-pack contains only water.

Perform the all of the following tests on the water-pack.

- **Shake test**: Shake the water-pack while holding the water-pack near the assessor's ear. If the sound of water sloshing in the water-pack is heard, then the water-pack fails the shake test.
- **Tilt test**: Tilt the water-pack back and forth while looking for the movement of air or water in the water-pack. If the movement of air or water is observed, then the water-pack fails the tilt test.
- **Bulge test**: Water expands when it freezes. Examine the water-pack for localized bulging near the centreline of the water-pack when viewing the water-pack from the side. If localized bulging is not present, then the water-pack fails the bulge test.
- Classify the water-pack as follows:
 - If the water-pack passes all three tests, then the water-pack is fully frozen
 - If the water-pack fails one or more tests, then the water-pack is partially frozen or unfrozen and fails the test.

Annex 4: Freeze protection classification symbol for refrigerators



Revision history (after 8 February 2017 revisions) Change summary Reason for change Approved Date 2 Feb. 2018 Contents: Section title Correction. Holdover times changed to Holdover times. replaces Autonomy as section title. Definitions: Cool down 2 Feb. 2018 Addition required to clarify that two criteria must be met time added. (i.e. acceptable temperatures and fully cooled mass). 2 Feb. 2018 Definitions: Water-pack Harmonization within all freezing capacity E003 categories. No simplified. substantive change to specification or testing. 2 Feb. 2018 4.2 Design (title) changed Correction. to Performance 2 Feb. 2018 4.2.4 Vaccine freeze Clarification. protection classification additional wording on Grade A, B and C. 4.2.6 Water-pack storage Clarification. 2 Feb. 2018 compartment capacity (combined units only) changed from "vaccine "load" to vaccine storage "zone". 4.9.1 Essential 2 Feb. 2018 Users are required to provide maintenance tools and on-site maintenance and special tools/supplies must be supplies to be supplied. provided. 2 Feb. 2018 4.11 Instructions