

Procurement at UNFPA: Contraceptives, Priority Maternal Health Products

Transitioning from Procurement Services Branch to UNFPA's Supply Chain Management Unit

> Roberto Mena Head of Strategic Procurement SCMU, UNFPA





UNFPA's Supply Chain Management Unit (SCMU) Responsive, resilient and ready

- What: The SCMU provides the organization with a responsive and resilient supply chain system across development and humanitarian settings
- **How:** Optimize implementation, coordination and oversight of all UNFPA supply chain related activities.
- Why: To reach women and adolescents and expand equitable access to affordable and quality assured SRH products and services



New Year, New Unit





The Big 3

- Strategic direction and Guidance: (Framework / Enabling ۲ environment) Core corporate policies, procedures and guidelines; Tools and technical support; Preparedness; Strategic partnerships
- **Transactional functions:** Forecast, supply and demand planning; ۲ Procurement and contracting; Global stockpiling management; Quality assurance; International logistics; Advisory services to COs and ROs.
- **Field monitoring and oversight:** Compliance (policies, standards); ۲ Internal control across all layers (incl. IPs); Risk monitoring and mitigations



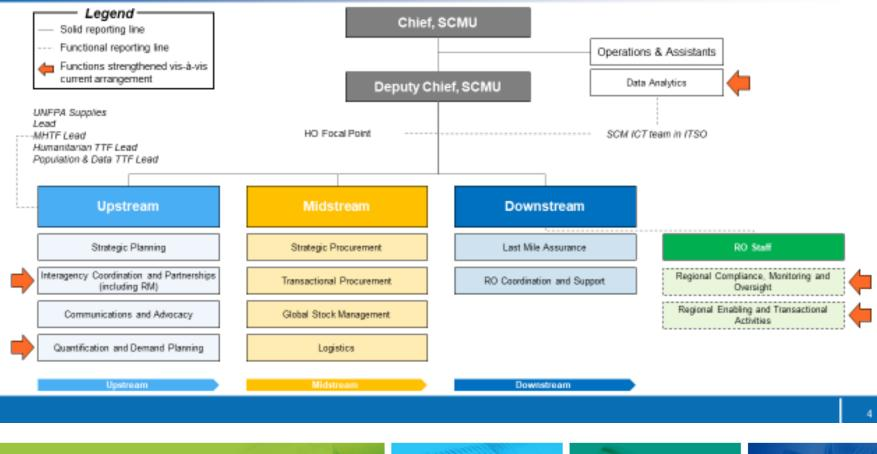






Introduction: Supply Chain Management Unit

SCMU Key Functions organization

















Contraceptive procurement in 2020 had the potential to provide

72 million

couples with 1 full year of protection

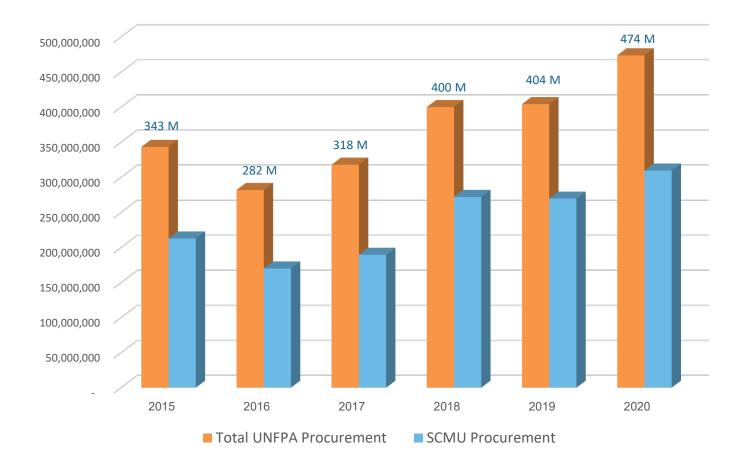








Total UNFPA Procurement vs SCMU Procurement



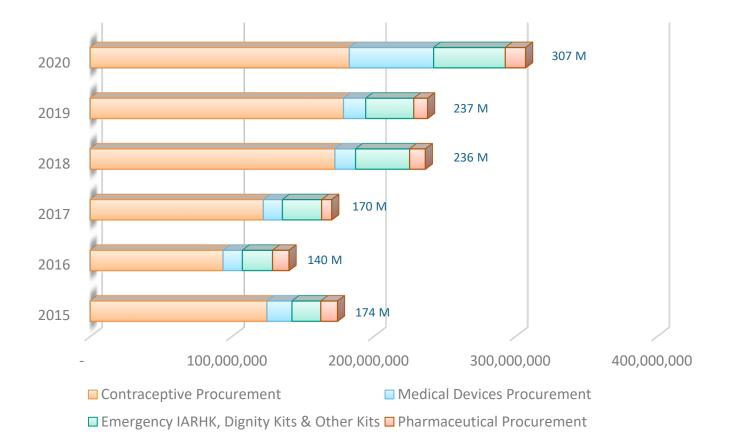








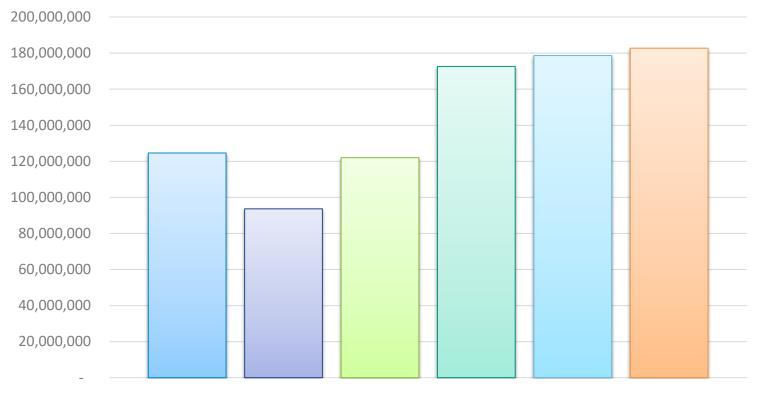
SCMU Procurement Expenditure in USD: 2015-2020







Contraceptives Expenditure in USD: 2015 - 2020



22015 **2**2016 **2**2017 **2**2018 **2**2019 **2**2020







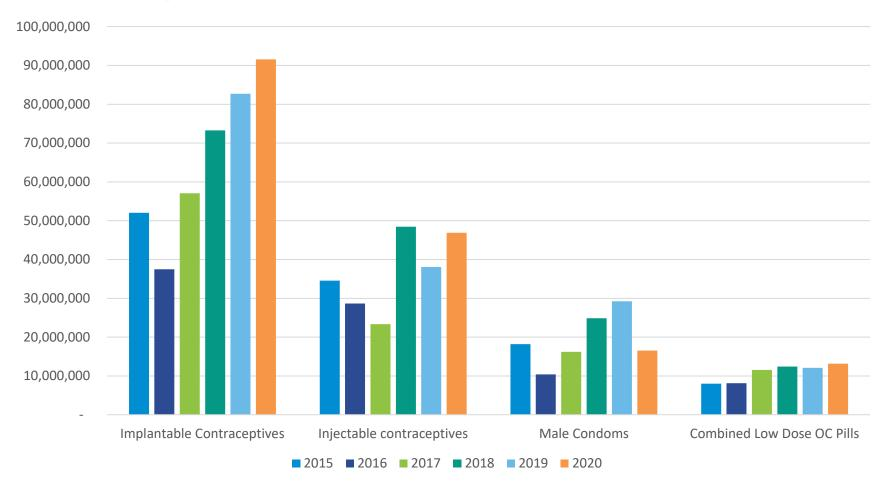
Contraceptive Breakdown: 2020

Sub-Category	USD Value	%	
Implantable Contraceptives	91.56 M	48.1% ——	
Injectable Contraceptives	46.87 M	24.6% ——	~
Male Condoms	16.76 M	8.8% ——	
Combined Low Dose OC Pills	13.18 M	6.9% ——	
Freight, Transport, Handling, Storage & Custom Clearance	7.69 M	4.0% ——	
Progestogen Only Pills	6.46 M	3.4% ——	
Female Condoms	2.40 M	1.3% ——	
Personal Lubricants	1.94 M	1.0% ——	
Intrauterine Device (IUD)	0.98 M	0.5% ——	
Sampling/Inspection & Testing of Condoms	0.88 M	0.5% ——	
Art Work & Packaging RH Commodities	0.81 M	0.4% ——	
Emergency Contraceptives	0.68 M	0.4% ——	· · · · · · · · · · · · · · · · · · ·
Total	190.22 M	100%	





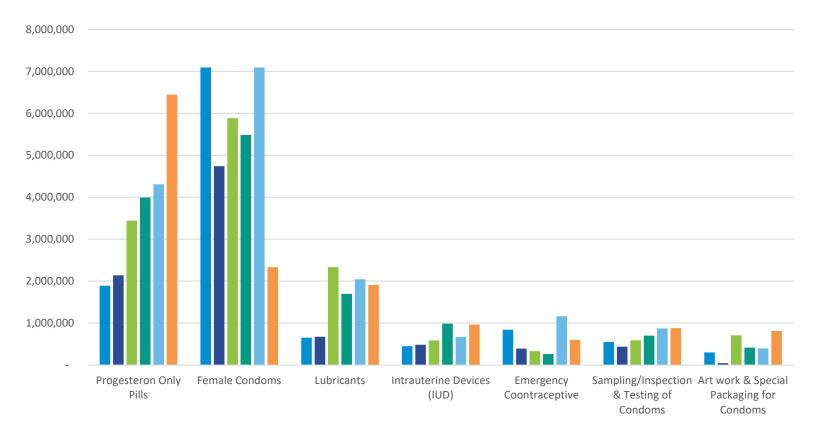
Contraceptives Breakdown: 2015 - 2020







Contraceptives Breakdown: 2015 – 2020



■ 2015 ■ 2016 ■ 2017 ■ 2018 ■ 2019 ■ 2020







Emergency IARH Kits, Dignity Kits & Other Kits Expenditure in USD: 2015 - 2020

	Description	Average
	Dignity Kits	57%
\sim	IARH Kits	32%
	Medical Kits	8%
	HIV Test Kits	1%
	Syphilis Test Kits	1%
	Pregnancy Test Kits	1%
2020	Pregnancy Test Kits	1%

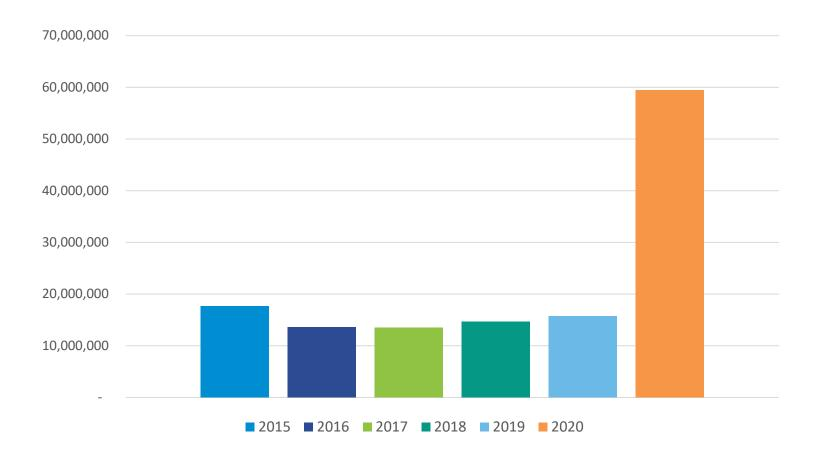








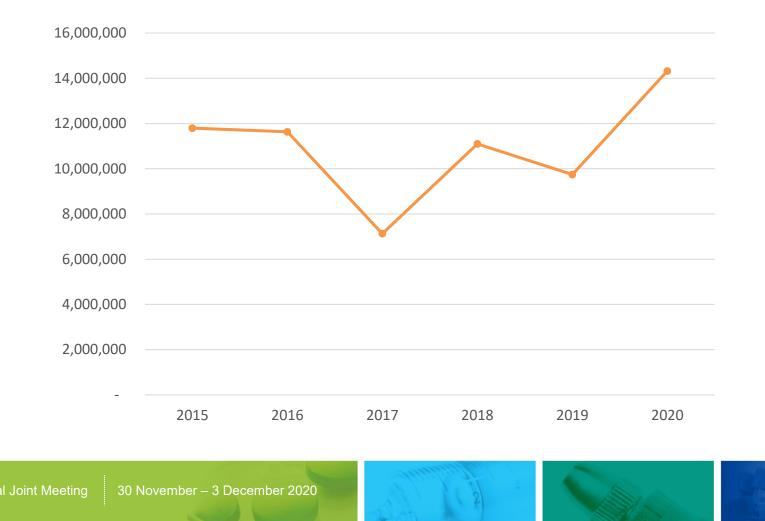
Medical Devices Expenditure: 2015 - 2020







Pharmaceutical Expenditure: 2015 - 2020





Upcoming Tender Opportunities

- Litigation Tube
- MPA Mini Kit
- Vaginal Rings
- Services for PSI & Sampling
- Standard Day Method
- Mega Bid
- Uterine Balloon Tamponade





Upcoming Tender Opportunities

- Copper IUDs
- Hormonal Contraceptives
- Condoms & Lubricants
- Anatomical Models
- Diagnostic Test Kits (UN Joint Tender)









